Hong Kong Exchanges and Clearing Limited and The Stock Exchange of Hong Kong Limited take no responsibility for the contents of this announcement, make no representation as to its accuracy or completeness and expressly disclaim any liability whatsoever for any loss howsoever arising from or in reliance upon the whole or any part of the contents of this announcement.



# ZHEJIANG UNITED INVESTMENT HOLDINGS GROUP LIMITED 浙 江 聯 合 投 資 控 股 集 團 有 限 公 司

(Incorporated in the Cayman Islands with limited liability)
(Stock Code: 8366)

#### FOR THE YEAR ENDED 30 APRIL 2019 ANNUAL RESULTS ANNOUNCEMENT

CHARACTERISTICS OF THE GEM ("GEM") OF THE STOCK EXCHANGE OF HONG KONG LIMITED (THE "STOCK EXCHANGE")

GEM has been positioned as a market designed to accommodate small and mid-sized companies to which a higher investment risk may be attached than other companies listed on the Stock Exchange. Prospective investors should be aware of the potential risks of investing in such companies and should make the decision to invest only after due and careful consideration.

Given that the companies listed on GEM are generally small and mid-sized companies, there is a risk that securities traded on GEM may be more susceptible to high market volatility than securities traded on the Main Board of the Stock Exchange and no assurance is given that there will be a liquid market in the securities traded on GEM.

This announcement, for which the directors (the "Directors") of Zhejiang United Investment Holdings Group Limited (the "Company") collectively and individually accept full responsibility, includes particulars given in compliance with the Rules Governing the Listing of Securities on GEM of the Stock Exchange (the "GEM Listing Rules") for the purpose of giving information with regard to the Company. The Directors, having made all reasonable enquiries, confirm that to the best of their knowledge and belief the information contained in this announcement is accurate and complete in all material respects and not misleading or deceptive, and there are no other matters the omission of which would make any statement herein or this announcement misleading.

The board (the "Board") of directors (the "Directors") of Zhejiang United Investment Holdings Group Limited (the "Company") is pleased to announce the audited consolidated results of the Company and its subsidiaries (together, the "Group") for the year ended 30 April 2019. This announcement, containing the full text of the 2019 Annual Report of the Company, complies with the relevant requirements of the Rules Governing the Listing of Securities on the GEM of The Stock Exchange of Hong Kong Limited (the "GEM Listing Rules") in relation to information to accompany preliminary announcements of annual results.

#### REVIEW OF ANNUAL RESULTS

The annual results of the Group for the year ended 30 April 2019 have been reviewed by the Audit Committee.

#### **2019 AGM**

The 2019 AGM will be held in Hong Kong on 5 September 2019. Notice of the 2019 AGM will be issued and dispatched to shareholders of the Company in due course in accordance with the GEM Listing Rules and the articles of association of the Company.

#### PUBLICATION OF RESULTS ANNOUNCEMENT AND ANNUAL REPORT

The 2019 Annual Report will be dispatched to shareholders and published on the website of The Stock Exchange of Hong Kong Limited at www.hkexnews.hk and the Company's website at http://www.zjuv8366.com in due course. This announcement can also be accessed on the above websites.

By order of the Board **Zhejiang United Investment Holdings Group Limited Zhou Ying**Chairman

Hong Kong, 25 July 2019

As at the date of this announcement, the executive Directors are Mr. Zhou Ying and Ms. Meng Ying and the independent non-executive Directors are Mr. Zheng Xuchen and Mr. Wong Man Hin, Raymond.

This announcement, for which the Directors collectively and individually accept full responsibility, includes particulars given in compliance with the GEM Listing Rules for the purpose of giving information with regard to the Company. The Directors, having made all reasonable enquiries, confirm that, to the best of their knowledge and belief, the information contained in this announcement is accurate and complete in all material respects and not misleading or deceptive and there are no other matters the omission of which would make any statement herein or this announcement misleading.

This announcement will remain on the "Latest Company Announcements" page of GEM of the Stock Exchange's website at www.hkgem.com on the "Latest Company Announcements" page for at least 7 days from the day of its posting. This announcement will also be published on the Company's website at http://www.zjuv8366.com.

# CHARACTERISTICS OF GEM OF THE STOCK EXCHANGE OF HONG KONG LIMITED (THE "STOCK EXCHANGE")

GEM has been positioned as a market designed to accommodate companies to which a higher investment risk may be attached than other companies listed on the Stock Exchange. Prospective investors should be aware of the potential risks of investing in such companies and should make the decision to invest only after due and careful consideration. The greater risk profile and other characteristics of GEM mean that it is a market more suited to professional and other sophisticated investors.

Given the emerging nature of companies listed on GEM, there is a risk that securities traded on GEM may be more susceptible to high market volatility than securities traded on the Main Board of the Stock Exchange and no assurance is given that there will be a liquid market in the securities traded on GEM.

This report, for which the directors (the "Director(s)") of Zhejiang United Investment Holdings Group Limited (the "Company") collectively and individually accept full responsibility, includes particulars given in compliance with the Rules Governing the Listing of Securities on the GEM (the "GEM Listing Rules") for the purpose of giving information with regard to the Company. The Directors, having made all reasonable enquiries, confirm that to the best of their knowledge and belief the information contained in this report is accurate and complete in all material respects and not misleading or deceptive, and there are no other matters the omission of which would make any statement herein or this report misleading.

# Contents

1.	Corporate Information	02
2.	Chairman's Statement	03
3.	Highlights	04
4.	Management Discussion and Analysis	05
5.	Biographical Details of Directors and Senior Management	15
6.	Corporate Governance Report	18
7.	Directors' Report	35
8.	Independent Auditor's Report	43
9.	Consolidated Statement of Profit or Loss and Other Comprehensive Income	49
10.	Consolidated Statement of Financial Position	50
11.	Consolidated Statement of Changes in Equity	51
12.	Consolidated Statement of Cash Flows	52
13.	Notes to the Consolidated Financial Statements	54
14.	Financial Summary	104



#### CORPORATE INFORMATION

#### **DIRECTORS**

#### **Executive Directors**

Mr. Zhou Ying

(Chairman and Chief Executive Officer)

Ms. Meng Ying

(Compliance Officer)

#### **Independent Non-Executive Directors**

Mr. Zheng Xuchen

Mr. Wong Man Hin, Raymond

Mr. Tang Yiu Wing (resigned on 1 June 2019)

#### **AUDIT COMMITTEE**

Mr. Wong Man Hin, Raymond (Chairman)

Mr. Zheng Xuchen

Mr. Tang Yiu Wing (resigned on 1 June 2019)

#### NOMINATION COMMITTEE

Mr. Zhou Ying (Chairman)

Mr. Zheng Xuchen

Mr. Wong Man Hin, Raymond

#### **REMUNERATION COMMITTEE**

Mr. Tang Yiu Wing (Chairman) (resigned on 1 June 2019)

Mr. Zheng Xuchen

Mr. Wong Man Hin, Raymond

#### **LEGAL COMPLIANCE COMMITTEE**

Mr. Tang Yiu Wing (Chairman) (resigned on 1 June 2019)

Mr. Zheng Xuchen

Mr. Wong Man Hin, Raymond

#### **COMPANY SECRETARY**

Ms. Hui Wai Man, Shirley

#### **INDEPENDENT AUDITOR**

Elite Partners CPA Limited

#### PRINCIPAL BANKER

Bank of China (Hong Kong) Limited

#### **REGISTERED OFFICE**

Clifton House

75 Fort Street

PO Box 1350

Grand Cayman KY1-1108

Cayman Islands

#### PRINCIPAL SHARE REGISTRAR AND TRANSFER OFFICE IN CAYMAN ISLANDS

Estera Trust (Cayman) Ltd.

Clifton House

75 Fort Street

PO Box 1350

Grand Cayman KY1-1108

Cayman Islands

#### BRANCH SHARE REGISTRAR AND TRANSFER OFFICE IN HONG KONG

Tricor Investor Services Limited Level 54, Hopewell Centre

183 Queen's Road East

Hong Kong

# HEAD OFFICE AND PRINCIPAL PLACE OF BUSINESS IN HONG KONG

Unit 1901, 19/F

Far East Finance Centre

16 Harcourt Road

Admiralty

Hong Kong

#### **COMPANY WEBSITE**

http://www.zjuv8366.com/ (information of this website does not form part of

this report)

#### **STOCK CODE**

8366

#### CHAIRMAN'S STATEMENT

Dear Shareholders,

On behalf of the board (the "Board") of directors (the "Directors") of Zhejiang United Investment Holdings Group Limited (the "Company") and its subsidiaries (collectively the "Group"), I am pleased to present our consolidated financial results of the Group for the financial year ended 30 April 2019 (the "FY2018/19").

#### **RESULTS PERFORMANCE**

In the FY2018/19, the Group recorded a revenue of approximately HK\$158.4 million, representing an increase of approximately HK\$20.6 million, or 14.9%, from approximately HK\$137.8 million for the year ended 30 April 2018 (the "FY17/18"). The increase in revenue was mainly attributable to the increase of projects participated during the FY18/19. The increase of revenue was offset by the increasing in direct costs and administrative expenses which mainly attributable to the increase in rental expenses and staff costs. Loss attributable to the equity holders of the Company for FY18/19 amounted to approximately HK\$14.6 million, representing an increase of approximately HK\$3.8 million, or 35.1%, from approximately HK\$10.8 million for FY17/18.

#### **BUSINESS REVIEW AND PROSPECT**

During the FY2018/19, the overall market condition of the construction industry in Hong Kong was relatively challenging. The higher subcontracting rate has also posed plenty of challenges to the Group. Undoubtedly, all such factors have adversely affected the industry and the business environment in which the Group operates.

Nevertheless, our Group remains positive about the prospects of the local construction market and will continue to focus on our core business.

In order to strengthen the business base of the Group, the Group is also seeking for suitable opportunities (including acquisitions or cooperation opportunities) for developing construction, building and related business in the People's Republic of China (the "**PRC**") and the local Hong Kong market.

In order to enhance and diversify the Group's business prospect, the Group is seeking for suitable opportunities (including acquisitions or cooperation opportunities) in the telecommunication industry especially in developing 5G communication and related services. Due to the popularity of mobile communications, the Group is optimistic about the prospects of the telecommunication industry and hope that the telecom business can become one of the core businesses of the Group.

We will also closely monitor the market and enhance our capability to foresee and respond to changes in market conditions.

#### **APPRECIATION**

I would like to take this opportunity to express my sincere gratitude to all shareholders, customers, subcontractors and business partners for their continuous support and trust to our Group and my fellow directors and all staff for their considerable contributions to the Group.

#### Mr. Zhou Ying

Chairman and Executive Director

Hong Kong, 25 July 2019

### **HIGHLIGHTS**

FY2018/19: HK\$158.4m

FY2017/18: HK\$137.8m

**REVENUE** 

FY2018/19: HK0.94 cents

FY2017/18: HK0.75 cents

**LOSS PER SHARE** 

FY2018/19: HK\$5.4m

FY2017/18: HK\$1.8m

**GROSS PROFIT** 

FY2018/19: HK\$14.6m

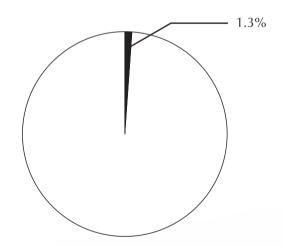
FY2017/18: HK\$10.8m

**NET LOSS** 

#### **GROSS PROFIT MARGIN FY2018/19**

# 3.4%

#### **GROSS PROFIT MARGIN FY2017/18**



#### **BUSINESS REVIEW AND OUTLOOK**

The Group is a contractor principally engaged in undertaking slope works, foundation works and other general building works in Hong Kong. Slope works generally refer to landslip preventive and remedial works for improving or maintaining the stability of slopes and/or retaining walls. Foundation works are generally concerned with the construction of foundations. General building works mainly include the general construction of buildings. Fraser Construction Company Limited, our principal operating subsidiary, is an approved specialist contractor included in the List of Approved Specialist Contractors for Public Works maintained by the Development Bureau of the Government of the Hong Kong Special Administrative Region (the "Hong Kong Government") under the categories of "Landslip Preventive/Remedial Works to Slopes/Retaining Walls" with a confirmed status and "Land Piling (Group II)". Being on such list is a prerequisite for tendering for public sector projects in the relevant works categories. In addition, Fraser Construction Company Limited is registered under the Buildings Ordinance (Chapter 123 of the Laws of Hong Kong) as a (i) Registered Specialist Contractor under the sub-register of "Site Formation Works" and "Foundation Works" categories; and (ii) Registered General Building Contractor.

The Group experienced an increase in revenue and gross profit margin, but recorded an increased in net loss for the year ended 30 April 2019 compared to the net loss for the year ended 30 April 2018. Hong Kong construction companies are facing tougher competitive condition, as well as the slower progress of scrutinising the funding proposals for public works projects by the Finance Committee and the Public Works Subcommittee due to political and social chaos in Hong Kong. The Group has also been facing challenging operating environment resulting from increasing costs of operation including, in particular, higher subcontracting rate and higher general operation costs. As such, the Directors consider that competition in the market has become more intense recently.

The Directors are also cautiously monitoring the overall construction costs with respect to the works undertaken by the Group which are affected by factors including the overall market conditions and costs in the construction industry as well as overall economy in Hong Kong.

Going forward, in developing the Group's business, the Directors will continue to carefully evaluate the potential costs and to control the Group's overall costs to an acceptable and satisfactory level.

Nevertheless, we believe that the Hong Kong Government's continuing increase in major construction and infrastructure projects in Hong Kong will increase the demand for slope works because of the continued implementation of the "Ten Major Infrastructure Projects" and the fact that slope works are directly related to public safety. The Hong Kong Government still maintain its stand to launch a rolling Landslip Prevention and Mitigation Programme to systematically deal with the landslide risk associated with both man-made slopes and natural hillsides. The stand enable steady flow of slopes construction works load to the construction industry. All in all, the Directors remain cautiously optimistic about the slope works industry in Hong Kong.

Since 1 May 2015 and up to the date of this report, the Group has obtained public projects from each of Civil Engineering and Development Department ("CEDD") and Lands Department of the Hong Kong Government respectively, which are expected to be completed in the coming years.

On 4 April 2019, the Company has entered into a letter of intent with Hengji Weiye Investment Development Group Co., Ltd. ("Hengji")\* (恒基偉業投資發展集團有限公司) for the purpose of, inter alia, possible strategic cooperation regarding establishing a joint venture company to develop special equipment based on fifth generation wireless communication technology ("5G Network Technology"). Subsequent to the year ended 30 April 2019, a joint venture company was formed in the People's Republic of China (the "PRC").

<sup>\*</sup> the English name is for identification purpose only

On 24 May 2019, the Company entered into relevant license and service agreements and a large world-renowned IC chip supplier to redevelop softwares and become one of the pioneers engaged in the mass production of 5G Mobile Broadband ("5G MBB") products.

On 31 May 2019, the Company has entered into a strategic cooperation framework agreement with an independent party, Beijing Baicells Technology Co. Ltd.\* (北京佰才邦技術有限公司) (the "Beijing Baicells"), which is principally engaged in the business of technology services in the PRC.

For the above mentioned projects, please refer to the Company's voluntary announcement dated 4 April 2019, 24 May 2019 and 31 May 2019 accordingly for more details.

In order to strengthen the business base of the Group, the Group is also seeking for suitable opportunities (including acquisitions or cooperation opportunities) for developing construction, building and related business in the PRC and the local Hong Kong market.

In order to enhance and diversify the Group's business prospect, the Group is seeking for suitable opportunities (including acquisitions or cooperation opportunities) in the telecommunication industry especially in developing 5G Network Technology and related services. Due to the popularity of mobile communications, the Group is optimistic about the prospects of the telecommunication industry and hope that the telecom business can become one of the core businesses of the Group.

#### **FINANCIAL REVIEW**

#### Revenue

The Group's overall revenue increased by approximately HK\$20.6 million or 14.9% from approximately HK\$137.8 million for the year ended 30 April 2018 to approximately HK\$158.4 million for the year ended 30 April 2019. The increase in revenue is mainly due to the increase in revenue derived from undertaking slope works, foundation works and general building works as further discussed below.

The Board regards the Group's business of construction as a single operating segment and reviews the overall results of the Group as a whole to make decision about resources allocation. Accordingly, no segment analysis information is presented. No separate analysis of segment information by geographical segment is presented as the Group's revenue and non-current assets are principally attributable to a single geographical region, which is in Hong Kong. The Group's principal operating activities for the year ended 30 April 2019 are as follows:

Slope works: Undertaking landslip preventive and remedial works for improving or maintaining the stability of slopes and/or retaining walls. Revenue from undertaking slope works slightly increased from approximately HK\$122.2 million for the year ended 30 April 2018 to approximately HK\$137.7 million for the year ended 30 April 2019, representing an increase of approximately 12.7%. The increase in revenue was primarily attributable to a higher amount of revenue from Lands Department for the year ended 30 April 2019, which was due to the completion of the work schedule under some of the Group's slope work projects and more work orders received from its slope work projects.

<sup>\*</sup> the English name is for identification purpose only

Foundation works: Undertaking works in relation to the construction of foundations for general building construction. Revenue from undertaking foundation works increased from approximately HK\$15.6 million for the year ended 30 April 2018 to approximately HK\$20.6 million for the year ended 30 April 2019, representing an increase of approximately 32.1%, as a result of the increase in the contract size and number of foundation work projects undertaken by our Group during the year ended 30 April 2019.

#### **Gross Profit and Gross Profit Margin**

The Group's direct costs increased by approximately HK\$17.4 million or 12.5% from approximately HK\$136.0 million for the year ended 30 April 2018 to approximately HK\$153.0 million for the year ended 30 April 2019. Such increase was mainly attributable to the increase in amount of works performed, which resulted in the increase in our subcontracting charges.

The Group's gross profit significantly increased by approximately HK\$3.6 million or 195.4% from approximately HK\$1.8 million for the year ended 30 April 2018 to approximately HK\$5.4 million for the year ended 30 April 2019 and the Group's gross profit margin increased from approximately 1.3% for the year ended 30 April 2018 to approximately 3.4% for the year ended 30 April 2019. The increase in gross profit margin was mainly due to a better cost control on the works performed.

#### Other Income

The Group's other income amounted to approximately HK\$1.0 million and HK\$3.2 million for the years ended 30 April 2018 and 2019 respectively, representing an increase of approximately 220%, which was mainly due to the rental income from lease of machinery of approximately HK\$1.1 million and exchange gain of approximately HK\$1.4 million during the year ended 30 April 2019 as compared to HK\$0.5 million of rental income from lease of machinery and no exchange gain for the year ended 30 April 2018.

#### **Administrative Expenses**

The Group's administrative expenses increased by approximately HK\$8.0 million or approximately 59.3% from approximately HK\$13.5 million for the year ended 30 April 2018 to approximately HK\$21.5 million for the year ended 30 April 2019. The increase in the Group's administrative expenses was primarily due to the increased staff cost of approximately HK\$1.5 million and the additional rent and rates of approximately HK\$5.0 million incurred in relation to the office of the Company in Hong Kong and PRC.

#### **Net Loss**

Loss attributable to equity holders for the year ended 30 April 2019 was approximately HK\$14.6 million as compared to loss attributable to equity holders of approximately HK\$10.8 million for the year ended 30 April 2018. The increased for the year was mainly due to the increase in administrative expenses for the year ended 30 April 2019 as discussed above.

#### **Final Dividend**

The Board did not recommend a payment of a final dividend for the year ended 30 April 2019 (2018: Nil).

#### LIQUIDITY AND FINANCIAL RESOURCES

As at 30 April 2019, current assets amounted to HK\$135.8 million (2018: HK\$118.0 million) of which HK\$33.7 million (2018: HK\$39.1 million) was cash and bank balances, HK\$78.9 million (2018: HK\$78.9 million) was trade receivables and other receivables and prepayments. The Group's current liabilities amounted to HK\$74.5 million (2018: HK\$46.6 million), including trade and other payables in the amount of HK\$59.1 million (2018: HK\$46.6 million). Current ratio and quick assets ratio were both 1.8 and 1.8 respectively (2018: 2.5 and 2.5 respectively).

#### **CASH POSITION**

As at 30 April 2019, the cash at banks and in hand of the Group amounted to approximately HK\$33.7 million (2018: approximately HK\$39.1 million), representing a decrease of approximately HK\$5.4 million as compared to that as at 30 April 2018.

#### CHARGES OVER ASSETS OF THE GROUP

The Group has total present value of minimum lease payments in relation to finance lease, which are secured by the relevant leased office equipment amounting to approximately HK\$27,000 as at 30 April 2019 (2018: HK\$50,000).

No charge over assets of the Group as at 30 April 2019 (2018: Nil).

#### **GEARING RATIO**

As at 30 April 2019, the gearing ratio of the Group was approximately 1.9% (2018: approximately 3.2%). The gearing ratio is calculated as total debt divided by the total equity as the respective reporting date. For this purpose total debt is defined as amount due to a director and obligation under finance leases as shown in the consolidated statement of financial position. The Group's gearing ratio remained at a relatively low level as the Group did not place material reliance on borrowings to finance the Group's operation.

#### FOREIGN EXCHANGE EXPOSURE

The majority of the Group's transactions, assets and liabilities are denominated in Hong Kong dollars and Renminbi. The Group is exposed to exchange risk with respect mainly to Renminbi which may affect its performance. The directors closely monitor statement of financial position and cash flow exchange risk exposures and where considered appropriate use financial instruments, such as forward exchange contracts, foreign currency options and forward rate agreements, to hedge this exchange risk.

The Group did not engage in any derivatives agreement and did not commit to any financial instruments to hedge its foreign exchange exposure during the year ended 30 April 2019.

#### **CAPITAL COMMITMENTS**

The Group had no material capital commitment as at 30 April 2019 (2018: Nil).

#### **EMPLOYEES AND REMUNERATION POLICY**

As at 30 April 2019, the Group had 59 (2018: 53) employees, including the Directors. Total staff costs (including directors' emoluments) were approximately HK\$5.9 million for the year ended 30 April 2019 as compared to approximately HK\$4.6 million for the year ended 30 April 2018. The remuneration policy and package of the Group's employees were annually reviewed. The salaries increment and discretionary bonuses may be awarded to employees according to the assessment of individual performance.

The emoluments of the Directors were reviewed by the remuneration committee of the Company, having regard to the Company's operating results, market competitiveness, individual performance, and approved by the Board.

# SIGNIFICANT INVESTMENTS HELD, MATERIAL ACQUISITIONS OR DISPOSALS OF SUBSIDIARIES AND AFFILIATED COMPANIES, AND PLANS FOR MATERIAL INVESTMENTS OR CAPITAL ASSETS

Save as disclosed in the Company's prospectus (the "**Prospectus**") dated 23 October 2015 and in this annual report, the Group did not have other plans for material investments or capital assets as of 30 April 2019.

#### **CONTINGENT LIABILITIES**

As at 30 April 2019, the Group had no material contingent liabilities (2018: Nil).

#### **CAPITAL STRUCTURE**

The change in the capital structure of the Company for the year ended 30 April 2019 are set out in note 22 to the consolidated financial statements. The share capital of the Group only comprises of ordinary shares.

As at 30 April 2019, the Company's issued capital was HK\$14,400,000 and the number of its issued ordinary shares was 1,440,000,000 of HK\$0.01 each.

#### **SEGMENT INFORMATION**

Segment information is presented for the Group as disclosed on note 5 to the consolidated financial statements.

#### PRINCIPAL RISKS AND UNCERTAINTIES

The Group's key risk exposures are summarized as follows:

- i. A significant portion of the Group's past revenue was generated from contracts granted by the Hong Kong Government and statutory bodies, which are non-recurrent in nature, and if the level of Hong Kong Government's spending on construction projects particularly for slope works is reduced, the Group's financial performance may be materially affected;
- ii. The Group is dependent on its senior management and in-house engineers, inability to retain its staff may adversely affect the Group's business operations; and
- iii. Any delays in the Group's projects may affect the Group's cash flows and may have adverse impact on the Group's business and reputation.

For other risks and uncertainties facing the Group, please refer to the section headed "Risks Factors" in the Prospectus.

#### **ENVIRONMENTAL POLICIES AND PERFORMANCE**

The Group's operations at work sites are subject to certain environmental requirements pursuant to the laws in Hong Kong, including primarily those in relation to noise control, air pollution control, water pollution control and waste disposal control.

The Group has established measures and work procedures governing environmental protection compliance that are required to be followed by its employees and subcontractors. Such measures and procedures include, among others:

Area Noise control	Measure		
	i. Noise assessment will be conducted while necessary if the construct activities may affect the neighbourhood.	tion	
	ii. Construction Noise Permit (CNP) will be applied from Environme Protection Department if working outside the period below.	ntal	
	iii. The permitted hours for operation at project site is from 7:00 a.m. to 7 p.m. Monday to Saturday. Works are not permitted on general puholidays.		

Area	Measure		
Air pollution control	i.	Appropriate air pollution control system, equipment or measure shall be operated or implemented properly and effectively whenever plant/process/activity concerned is engaged in.	
	ii.	Any dusty materials remaining after stockpiles/debris is removed shall be wetted with water and cleared from the surface of roads or streets.	
	iii.	Plants/vehicles shall be well maintained to ensure a low level of dark smoke emission.	
	iv.	Open burning of refuse is strictly forbidden.	
Water pollution control	i.	All server and drainage connections shall be sealed by sand bag to prevent blockage by debris, soil, sand, etc.	
	ii.	Wastewater generated from concreting, grouting, drilling, plastering, internal and external fabrication, cleaning, site clearance and similar activities shall not be discharged into storm drains. Sufficient sand bags should be placed around the drainage point to avoid and minimize the wastewater run-in.	
Waste disposal control	i.	Labeled bins to be provided to allow segregation of recyclable materials whenever possible.	
	ii.	Disposal of public fill at the public filling facility as designated by Public Fill Committee (PFC) of CEDD and at other public filling facilities as may be required by CEDD, and to comply with their acceptable requirements.	

During the year ended 30 April 2019, the Group did not record any non-compliance with applicable environmental requirements that resulted in prosecution or penalty being brought against the Group.

Further discussions on the Group's environmental policies and our relationship with various stakeholders are covered by a separate Environmental, Social and Governance report which will be available at the websites of the Company and the Exchange no later than three months after the publication of this annual report.

#### **COMPLIANCE WITH LAWS AND REGULATIONS**

The Group's operations are mainly carried out by the Company's subsidiaries in Hong Kong while the Company itself is listed on the Stock Exchange. Our establishment and operations shall therefore comply with the relevant laws and regulations in Hong Kong. External compliance and legal advisers are engaged to ensure transactions and businesses performed by the Group are within the applicable law framework. Updates on applicable laws, rules and regulations are brought to the attention of relevant employees and operation units from time to time. During the year ended 30 April 2019 and up to the date of this annual report, there is no material non-compliance with the relevant prevailing laws and regulations in Hong Kong by the Group.

#### RELATIONSHIP WITH CUSTOMERS, SUPPLIERS, SUBCONTRACTORS AND EMPLOYEES

#### **Customers**

The Group's customers mainly include (a) for public sector projects, Hong Kong Government departments such as CEDD, Lands Department and Architectural Services Department, as well as other statutory bodies including the Hong Kong Housing Authority; and (b) for private sector projects, private corporations and other entities in the private sector.

During the year ended 30 April 2019, the Group served customers from both of public and private sector in Hong Kong. During the year ended 30 April 2019, the Directors consider that the Group is not reliant on any single customer. The Group has business relationship with most of the top customers ranging from one year to over 10 years.

#### **Suppliers and Subcontractors**

During the year ended 30 April 2019, the suppliers of goods and services which were specific to the business of the Group and were required on a regular basis to enable the Group to continue to carry on its business included (i) subcontractors engaged by the Group to perform the slope works; (ii) suppliers of construction materials and consumables as such high-tensile steel, structural steel, cement and aggregates.

The Group maintains an internal list of approved subcontractors. While engaging subcontractors, the Group generally selects the most suitable subcontractor from the approved list based on their relevant experience as well as their availability and fee quotations.

The Group did not experience any material difficulties in sourcing materials from suppliers or assigning subcontractors during the year ended 30 April 2019. Also, there is no significant dispute with our top five suppliers and subcontractors during the year ended 30 April 2019.

#### **Employees**

The Group believes that employees are important assets and their contribution and support are valued at all times. The Group provides competitive remuneration packages to attract and retain employees with the aim to form a professional staff and management team that can bring the Group to new levels of success. The Group regularly reviews compensation according to industry benchmark, financial results as well as the individual performance of employees. Furthermore, the Group places great emphasis on the training and development of employees and regards excellent employees as a key factor in its competitiveness.

#### **FUTURE PLANS FOR MATERIAL INVESTMENTS OR CAPITAL ASSETS**

Save as disclosed in the Prospectus and Plans for Material Investments or Capital Assets mentioned above, the Group did not have other plans for material investments and capital assets.

#### Comparison of Business Objectives with Actual Business Progress

**Business objectives from** latest practicable date up to 30 April 2019 as stated in the Prospectus

**Actual business progress from** latest practicable date as stated in the Prospectus up to 30 April 2019

Further developing our business by undertaking more projects

Submit more tenders for both public sector projects and private sector projects with a primary focus on slope work when suitable opportunities arise.

Undertake more projects should the Group be able to identify and secure suitable business opportunities, with HK\$25.77 million earmarked for this period for satisfying the various working capital requirements as discussed in the section headed "Business - Business strategies - 1. Further developing our business by undertaking more projects" in the prospectus dated 23 October 2015 in relation to our projects on hand from time to time including those that may potentially be awarded to us in view of our plan to increase our number of tender submissions.

The Group is in the progress of identifying suitable business opportunities with potential customers and the Group has undertaken certain new construction projects during the year ended 30 April 2019 to satisfy the working capital requirement.

Further strengthening our manpower

Recruit additional staff to cope with an The Group has employed additional business development and our plan to undertake more projects.

Continue to provide training to our existing and newly recruited staff.

staff to cope with the new projects and continued to sponsor staff to attend seminars and training courses.

#### **USE OF PROCEEDS**

During the year ended 30 April 2019, the net proceeds from placing were applied as follows:

	Planned use of proceeds as stated in the Prospectus from latest practicable date up to 30 April 2019 HK\$'million	Actual use of proceeds from latest practicable date as stated in the Prospectus up to 30 April 2019  HK\$'million
Satisfying various working capital requirements in relation to undertaking more projects	25.77	25.77
Further strengthening our manpower	5.53	5.53

The net proceeds had been used as intended and as stated in the Prospectus.

#### BIOGRAPHICAL DETAILS OF DIRECTORS AND SENIOR MANAGEMENT

#### **EXECUTIVE DIRECTORS**

Mr. ZHOU Ying ("Mr. Zhou"), aged 37, has been working in the financial investment industry and has invested in or managed various companies of the People Republic of China involving in various fields, including equity investment, assets management, films and entertainment and cultural education. Since March 2014, Mr. Zhou has acted as the chairman of the board of directors in Zhejiang United Small-and-medium-sized Enterprises Holdings Group Company Limited\* (浙江聯合中小企業控股集團有限公司), which is principally engaged in provision of consultation services for company management (e.g. providing the financing plans for the small-and-medium-sized enterprises and advising on the transaction plan/structure for the mergers and acquisitions of the companies).

Mr. Zhou currently serves a number of positions in the following committees and organizations: a member of the Zhejiang Provincial Party Committee of China Democratic National Construction Association\* (中國民主建國會浙江省委委員), the vice-president of the Zhejiang Minjian Entrepreneur Association of China Democratic National Construction Association\* (中國民主建國會浙江省民建企業家協會副會長), a member of the Hangzhou City Committee of China Democratic National Construction Association\* (中國民主建國會杭州市委員會委員), the vice-president of the Entrepreneur Association of the Hangzhou City Committee of China Democratic National Construction Association\* (中國民主建國會杭州市委員會企業家聯誼會副會長), the president of the Zheshang National Council Presidium\* (浙商全國理事會主席團主席), the vice-president of the Zhejiang International Finance Society (浙江省國際金融學會副會長), the deputy general secretary of Western Returned Scholars Association of Hangzhou\* (杭州歐美同學會副秘書長), a committee member of Hangzhou Youth Federation\* (杭州市青聯委員), a member of the executive committee of Hangzhou Industrial and Commercial Union\* (杭州市工商聯執委) and the vice president of Hangzhou Entrepreneurship Development Association\* (杭州市創業發展促進會副會長).

Mr. Zhou has received the following awards: the 13th session of Top 10 Outstanding Young Persons in Hangzhou\* (第十三屆杭州十大傑出青年), Top 10 New Youth Businessmen in Yangtze River Delta of China in 2016\* (2016年度中國長三角十大新鋭青商), Person of the Year of Zhejiang Minjian in 2016\* (2016年度 浙江民建年度人物), Asia Financial Brands Top 10 Outstanding Figures\* (亞洲金融品牌十大傑出人物) in 2016, Zhejiang Outstanding Investor of Year 2016\* (2016年度浙江年度優秀投資人), Top 10 Leaders of Zhejiang Financial Investment in 2015\* (2015年度浙江金融投資十大領軍人物), Zheshang Figure of Creativity in 2015\* (2015浙商創新人物), Top 10 Models with Outstanding Contributions to Hangzhou United Front of Year 2014\* (2014年度杭州統一戰線十大建功立業模範), China Outstanding Credible Entrepreneur\* (中國優秀誠信企業家) in 2014 and the Outstanding Investment Manager in 2015\* (2015年度優秀投資經理) of Zhejiang Private Equity Association\* (浙江省股權投資行業協會).

Ms. MENG Ying, ("Ms. Meng"), aged 38, currently serves as the president of Zhejiang United Small and Medium Enterprises Holding Group Company Limited.\* (浙江聯合中小企業控股集團有限公司), and the president of Zhejiang Zhongbang Equity Investment Company Limited\* (浙江中邦股權投資有限公司).

From 2004 to 2009, Ms. Meng was a customer manager at Hangzhou Tower Company Limited\* (杭州大廈有限公司), and from 2009 to 2012, she was the manager in the customer service department of China Resources Sun Hung Kai Properties (Hangzhou) Limited (華潤新鴻基房地產(杭州)有限公司)\*. From 2013 to 2014, she was the general manager of Zhejiang United Small and Medium Enterprises Capital Management Company Limited\* (浙江聯合中小企業資本管理有限公司). She graduated from Zhejiang University majoring in Sociology with a bachelor and postgraduate degree.

<sup>\*</sup> the English name is for identification purpose only

#### BIOGRAPHICAL DETAILS OF DIRECTORS AND SENIOR MANAGEMENT

#### INDEPENDENT NON-EXECUTIVE DIRECTORS

**Mr. ZHENG Xuchen ("Mr. Zheng")**, aged 54, is currently the chairman of Hangzhou Municipal Engineering Group Company Ltd.\* (杭州市市政工程集團有限公司). He has over 30 years of experience in construction industry. Before he becomes the chairman of Hangzhou Municipal Engineering Group Company Ltd., Mr. Zheng worked at Hangzhou Municipal Engineering Company\* (杭州市市政工程公司) and as the general manager of Hangzhou Municipal Engineering General Company (杭州市政工程總公司).

He has been registered as a senior engineer since 1999 under the Regulations of the People's Republic of China on Certified Public Architects (promulgated by Decree No. 184 of the State Council on 23 September 1995), and as a senior engineer with the professor-grade in 2005. He graduated from the Higher Technical College attached to Zhejiang University\* (浙江大學附屬杭州高等專科學校) (now known as Zhejiang University of Science & Technology (浙江科技學院)) in July 2001 with a bachelor degree in business administration.

Mr. Zheng has obtained numerous awards, including but not limited to the National May-One Labour Medal\* (全國五一勞動獎章) awarded by the Chinese Federation of Labour in 1999, Labour Model of Zhejiang Province\* (浙江省勞動模範) awarded by the People's Government of Zhejiang Province in 1999.

Mr. Zheng also holds offices in various social organisations and industry associations, including but not limited to the Deputy of the 15th National People's Congress of Xiacheng District, Hangzhou (第十五屆杭州市下城區人大代表) since 2017, the vice president of Zhejiang Provincial Municipal Association (浙江省市政行業協會) since 2002, and the vice chairman of Hangzhou Institute of Civil Engineering (杭州市土木建築學會) since 2017.

**Dr. WONG Man Hin, Raymond ("Dr. Raymond Wong")**, aged 53, is a U.S. Certified Public Accountant, a Certified Management Accountant (CMA), a Chartered Global Management Accountant (CGMA) and holds a certificate in financial management (CFM). He is a member of American Institute of Certified Public Accountant (CPA). Dr. Raymond Wong holds a Bachelor's Degree in Chemical Engineering, a Master Degree of Arts in Economics and a Doctorate Degree in business administration. He has been an executive director of Raymond Industrial Limited (Stock Code: 229), a company listed on the Main Board of The Stock Exchange of Hong Kong Limited since April 2002 and a deputy executive chairman since April 2007. Dr. Raymond Wong has been an independent non-executive director in Nan Nan Resources Enterprise Limited (Stock Code: 1229), a company listed on the Main Board of the Stock Exchange since March 2008. He has been an independent non-executive director in Modern Beauty Salon Holdings Limited (Stock Code: 919), a company listed on the Main Board of the Stock Exchange since December 2009. He has been an independent non-executive director in Tak Lee Machinery Holdings Limited (Stock Code: 8142), a company listed on the GEM Board of the Stock Exchange since June 2017. Dr. Raymond Wong is Vice President and council member of the Hong Kong Independent Non-Executive Director Association and an independent manager of TWGHs Wong Fut Nam College.

<sup>\*</sup> the English name is for identification purpose only

#### BIOGRAPHICAL DETAILS OF DIRECTORS AND SENIOR MANAGEMENT

#### **SENIOR MANAGEMENT**

#### **Project Manager**

Mr. LEE Ho Cheong ("Mr. Lee"), aged 47, is our senior project manager who is responsible for project management and supervision. Mr. Lee joined our Group in July 2000. He has over 23 years of experience in the construction industry in Hong Kong. Prior to joining our Group, he had accumulated experience in the construction industry in Hong Kong through his employment in AECOM Asia Company Limited (formerly known as Maunsell Consultants Asia Limited) from July 1999 to July 2000, Vibro (H.K.) Limited from August 1997 to July 1999, AECOM Consulting Services Limited (formerly known as Scott Wilson (Hong Kong) Limited) from November 1995 to July 1997 and Franki Contractors Limited from November 1992 to October 1995.

Mr. Lee completed the Construction Supervisor Trainee programme, the Construction Safety Officer Course, and the Environmental Officer course, all of which were organised by the Construction Industry Training Authority, in August 1992, January 2004, and March 2007 respectively. He also obtained a certificate in Civil Engineering Studies through part-time studies from the Haking Wong Technical Institute (now known as IVE (Haking Wong)) in August 1993 and a higher certificate in Civil Engineering from Hong Kong Technical Colleges in July 1995. Mr. Lee also completed a safety auditor training scheme organised by the Construction Industry Council in September 2011.

**Mr. HO Chi Ming, Alvin ("Mr. Ho")**, aged 46, is our senior project manager who is responsible for project management and supervision. Mr. Ho joined our Group in May 2003. Mr. Ho has been an associate member of The Hong Kong Institution of Engineers since May 2005, a member of the Australian Institute of Building since May 2007, and is currently a member of The Hong Kong Institute of Construction Managers.

Mr. Ho has over 23 years of experience in the construction industry in Hong Kong. Prior to joining us, he had accumulated experience in the industry through his employment in Ka Construction Company Limited from February 2000 to January 2003, PYI Management Limited (formerly known as Paul Y.-ITC Management Limited) from July 1995 to February 2000, AECOM Asia Company Limited (formerly known as Maunsell Consultants Asia Limited) from July 1993 to July 1995, and D.E. Engineering Company from March 1992 to March 1993. Mr. Ho obtained a certificate in Civil Engineering from Haking Wong Technical Institute (now known as IVE (Haking Wong)) in September 1995 (by part-time studies), a certificate of Construction Safety Supervisor from the Construction Industry Training Authority in October 1995, a higher certificate in Civil Engineering from Hong Kong Technical Colleges in June 1997 (by part-time studies), and a Bachelor of Applied Science in Construction Management & Economics degree from Curtin University of Technology in Australia in September 2004 (by part-time studies and long distance learning). Mr. Ho also completed a Construction Safety Officer course organised by the Construction Industry Training Authority in August 2000.

#### **COMPANY SECRETARY**

Ms. HUI Wai Man, Shirley ("Ms. Hui"), age 52, is the Company Secretary of the Company from 30 June 2017. She is practicing accountant in Hong Kong and is currently a director of a CPA firm and a securities firm. Ms. Hui is a fellow member of the Hong Kong Institute of Certified Public Accountants, the Association of Chartered Certified Accountants, the Institute of Chartered Secretaries and Administrators and the Hong Kong Institute of Company Secretaries, the Society of Chinese Accountants and Auditors and a member of the Hong Kong Securities Institute.

Pursuant to Rule 18.44 of the GEM Listing Rules, the Board is pleased to present hereby the corporate governance report of the Company for the year ended 30 April 2019.

The Directors and the management of the Group recognise the importance of sound corporate governance to the long-term success and continuing development of the Group. Therefore, the Board is committed to upholding good corporate standards and procedures, so as to improve the accountability system and transparency of the Group, protect the interests and create value for shareholders.

#### CORPORATE GOVERNANCE CODE

During the year ended 30 April 2019, the Company has complied with the applicable code provisions of the Corporate Governance Code (the "**CG Code**") contained in Appendix 15 of the GEM Listing Rules save for the deviation from code provision A.2.1 explained below.

Since the Company has appointed Mr. Zhou Ying as chairman and chief executive officer, the roles of the chairman and chief executive officer are not separated and performed by two different individuals.

Mr. Zhou Ying has been managing company's business and the overall financial and strategic planning since July 2017. The Board believes that the vesting of the roles of chairman and chief executive officer in Mr. Zhou is beneficial to the business operations and management of Group and will provide a strong and consistent leadership to the Group. In addition, due to the presence of three independent non-executive Directors which represent half of the Board, the Board considers that there is a balance of power and authority such that no one individual has unfettered power of decision. Accordingly, the Company has not segregated the roles of its chairman and chief executive officer as required by Code Provision A.2.1 of Appendix 15 to the GEM Listing Rules.

#### CODE OF CONDUCT REGARDING SECURITIES TRANSACTIONS BY DIRECTORS

The Group has adopted a code of provisions of conduct regarding securities transactions by the Directors the ("Code of Conduct") on terms no less exacting than the required standards of dealings set out in Rules 5.48 to 5.67 of the GEM Listing Rules. Having made specific enquiries with the Directors, all Directors have confirmed that they have complied with the required standards set out in the Code of Conduct during the year ended 30 April 2019.

#### **BOARD OF DIRECTORS**

The key responsibilities of the Board include formulation of the Group's overall strategies, the setting of management targets and supervision of management performance. The management is delegated with the authority and responsibility by the Board for the management and administration of the Group. In addition, the Board has also delegated various responsibilities to the board committees of the Company (the "Board Committees"). Further details of the Board Committees are set out in this annual report. Pursuant to the terms of reference, the duties performed by the Board in respect of corporate governance are as follows:

- 1. to develop and review the policies and practices on corporate governance of the Group and make recommendations;
- to review and monitor the training and continuous professional development of Directors and senior management;
- 3. to review and monitor the Group's policies and practices on compliance with legal and regulatory requirements;
- 4. to develop, review and monitor the code of conduct and compliance manual (if any) applicable to Directors and employees;
- 5. to review the Company's compliance with the Code and disclosure in the corporate governance report of the Company; and
- 6. to conform to any requirement, direction, and regulation that may from time to time be contained in the constitution of the Company or imposed by the GEM Listing Rules or applicable laws.

#### **Composition of the Board**

Up to the date of this annual report, the Board comprises four Directors, including two executive Directors and two independent non-executive Directors ("INED"). In particular, the composition of the Board is set out as follow:

#### **Executive Directors**

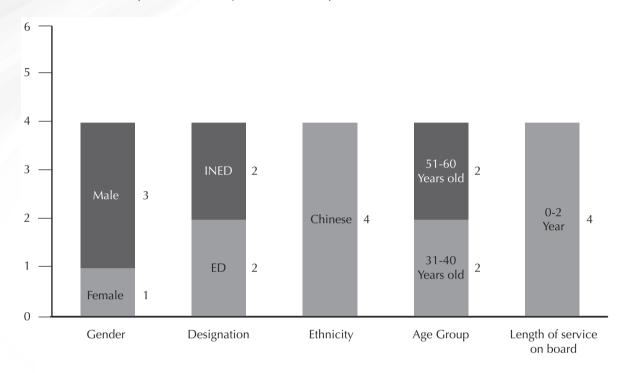
Mr. Zhou Ying (Chairman and Chief Executive Officer)
Ms. Meng Ying (Compliance Officer)

#### **Independent Non-executive Directors**

Mr. Zheng Xuchen

Mr. Wong Man Hin, Raymond





In compliance with rules 5.05(1) and 5.05A of the GEM Listing Rules, the Board consisted of three INEDs during the year ended 30 April 2019. During the year ended 30 April 2019, the number of INEDs represents more than one-third of the Board. As such, there is a strong independent element in the Board to provide independent judgement.

Mr. Tang Yiu Wing resigned as independent non-executive director, member of Audit Committee and chairman of each of Remuneration Committee and Legal Compliance Committee with effect from 1 June 2019. Following his resignation, and as at the date of the report, (i) the Company has only two independent non-executive directors, the number of which falls below the minimum number required under Rules 5.05 of the Rules Governing the Listing of Securities on the GEM Listing Rules. The Company will identify an appropriate person to fill the vacancy of the independent non-executive directors with a view to meet the above requirements under the GEM Listing Rules as soon as practicable and in any event within three months, (ii) the Company has only two Audit Committee members, the number of which falls below the minimum number required under Rules 5.28 of the GEM Listing Rules. The Company will identify an appropriate person to fill the vacancy of the member of the Audit Committee with a view to meet the above requirements under the GEM Listing Rules as soon as practicable and in any event within three months, and (iii) the Remuneration Committee has not been chaired by an independent non-executive director as required under Rules 5.34 of the GEM Listing Rules. The Company will identify an appropriate person to fill the vacancy of the chairman of Remuneration Committee with a view to meet the above requirements under the GEM Listing Rules as soon as practicable and in any event within three months.

The Company has entered into a service agreement with each of the INEDs. The commencement date of each of the service agreement from the annual general meeting of the Company had been held in 2018 and up to annual general meeting of the Company to be held in 2019, which may be terminated earlier by no less than one month written notice served by either party on the other.

Pursuant to Article 108 of the articles of association of the Company (the "Articles"), one-third of the Directors shall retire from office by rotation at each annual general meeting and every Director shall be subject to retirement by rotation at least once every 3 years. However, a retiring Director shall be eligible for re-election.

Specific enquiry has been made by the Company to each of the INEDs to confirm their independence pursuant to rule 5.09 of the GEM Listing Rules. In this connection, the Company has received positive confirmations from all of the three INEDs. Based on the confirmations received, the Company considers all INEDs to be independent under the GEM Listing Rules.

Saved as disclosed in the section "Biographical Details of Directors and Senior Management" in this annual report, there is no financial, business, family or other material or relevant relationship among members of the Board and senior management.

#### Disclosure of Changes in Information of Director

Pursuant to Rule 17.50A(1) of the GEM Listing Rules, change in Directors' information since the date of the Interim Report 2018 is set out below:

Mr. Tang Yiu Wing has resigned as independent non-executive director, member of audit committee and chairman of each of remuneration committee and legal compliance committee of the Company with effect from 1 June 2019.

#### **Board and General Meetings**

During the year ended 30 April 2019, thirteen board meetings were held. The annual general meeting of the Company was held on 5 September 2018 (the "2018 AGM").

The attendance of the respective Directors at the Board meetings and the 2018 AGM are set out in the table below:

	Number of Attendance/ number of AGM	Number of Attendance/ number of Board meetings
Executive Directors		
Mr. Zhou Ying (Chairman)	1/1	13/13
Ms. Meng Ying	1/1	12/13
Independent Non-executive Directors		
Mr. Zheng Xuchen	1/1	9/13
Mr. Wong Man Hin, Raymond	1/1	11/13
Mr. Tang Yiu Wing (resigned on 1 June 2019)	0/1	12/13

#### CHAIRMAN AND CHIEF EXECUTIVE OFFICER ("CEO")

Pursuant to code provision A.2.1 of the Code, the roles of Chairman and CEO should be separate and should not be performed by the same individual. The division of responsibilities between the Chairman and CEO should be clearly established and set out in writing.

Since the Company has appointed Mr. Zhou Ying as chairman and chief executive officer, the roles of the chairman and chief executive officer are not separated and performed by two different individuals.

Mr. Zhou Ying has been managing company's business and the overall financial and strategic planning since July 2017. The Board believes that the vesting of the roles of chairman and chief executive officer in Mr. Zhou is beneficial to the business operations and management of Group and will provide a strong and consistent leadership to the Group. In addition, due to the presence of three independent non- executive Directors which represent half of the Board, the Board considers that there is a balance of power and authority such that no one individual has unfettered power of decision. Accordingly, the Company has not segregated the roles of its chairman and chief executive officer as required by Code Provision A.2.1 of Appendix 15 to the GEM Listing Rules.

#### **BOARD DIVERSITY POLICY**

Up to the date of this corporate governance report, the Company adopted a board diversity policy (the "Board Diversity Policy") from the date of Listing and amended with effect from 1 January 2019. A summary of this Board Diversity Policy, together with the measureable objectives set for implementing this Board Diversity Policy, and the progress made towards achieving those objectives are disclosed as below.

The Company recognised the benefits of having a diverse Board to enhance the quality of its performance. The Board Diversity Policy aimed to set out the approach to achieve diversity on the Board. In designing the Board's composition, Board diversity has been considered from a number of measurable aspects including but not limited to gender, age, cultural and educational background, professional experience, skills, knowledge and length of services, all of which the Company considers to be important to enhance the quality of its performance. All Board appointments will be based on meritocracy, and candidates will be considered against objective criteria, having due regards for the benefits of diversity on the Board.

The Nomination Committee will monitor the implementation of the Board Diversity Policy and recommend any proposed changes to the Board for approval. The Nomination Committee will from time to time review the Board Diversity Policy as appropriate to ensure its effectiveness.

The Nomination Committee of the Board has reviewed the Board Diversity Policy to ensure its effectiveness and considered that the Group achieved the Board Diversity Policy from the year ended 30 April 2018.

#### DIRECTORS' CONTINUING PROFESSIONAL DEVELOPMENT PROGRAMME

The Group acknowledges the importance of adequate and ample continuing professional development for the Directors for a sound and effective internal control system and corporate governance. In this regard, the Group has always encouraged our Directors to attend relevant training courses to receive the latest news and knowledge regarding corporate governance.

During the year ended 30 April 2019, the Group has provided and all existing Directors have attended at least one training course on the updates of the GEM Listing Rules concerning good corporate governance practices. The Group will, if necessary, provide timely and regular trainings to the Directors to ensure that they keep abreast with the current requirements under the GEM Listing Rules.

#### **BOARD COMMITTEES**

The Board has established a number of functional committees in compliance with the relevant GEM Listing Rules and to assist the Board to discharge its duties. Currently, four committees have been established. An audit committee ("Audit Committee") has been established on 14 October 2015 with its terms of reference in compliance with Rules 5.28 to 5.33 of the GEM Listing Rules, and paragraphs C3.3 and C3.7 of the Code; a remuneration committee ("Remuneration Committee") has been established on 14 October 2015 with its terms of reference in compliance with paragraph B1.2 of the Code; and a nomination committee ("Nomination Committee") has been established on 14 October 2015 with terms of reference a compliance with paragraph A5.2 of the Code. The functions and responsibilities of these committees have been set out in the relevant terms of reference which are of no less stringent than that stated in the Code. The relevant terms of reference of each of the three committee can be found on the Group's website (http://www.zjuv8366.com) and the website of the Stock Exchange. In addition to the abovementioned committees, a legal compliance committee ("Legal Compliance Committee") has been established on 14 October 2015. All committees have been provided with sufficient resources and support from the Group to discharge their duties.

#### **AUDIT COMMITTEE**

The Audit Committee comprises two members, namely Mr. Wong Man Hin, Raymond (Chairman) and Mr. Zheng Xuchen, all of whom are INEDs. The members of the Audit Committee shall comprise non-executive Directors and shall be appointed or removed by the Board. If any member of the Audit Committee ceases to be a Director, he will cease to be a member of the Audit Committee automatically.

The Audit Committee must comprise a minimum of three members, at least one of whom is an INED with appropriate professional qualifications or accounting or related financial management expertise as required under Rule 5.05(2) of the GEM Listing Rules. In addition, the majority of the Audit Committee shall be INEDs.

With reference to the terms of reference, the primary responsibilities of the Audit Committee are, among others (for the complete terms of reference please refer to the Group's website http://www.zjuv8366.com or the website of the Stock Exchange):

- 1. to be responsible for making recommendations to the Board on the appointment, re-appointment and removal of the Company's external auditor, and approve the remuneration and terms of engagement of the Company's external auditor, and any question of its resignation or dismissal;
- 2. to review and monitor the Company's external auditor's independence and objectivity and the effectiveness of the audit process in accordance with applicable standards;
- 3. to develop and implement policy on engaging the Company's external auditor to supply non-audit services, if any;
- 4. to monitor integrity of the Company's financial statements and annual report and accounts, half-year report, quarterly report and review significant financial reporting judgments contained in them;
- 5. to discuss with the Company's external auditor questions and doubts arising in audit of quarterly (if any), interim (if any) and annual accounts;

- 6. to review the letter of the Company's management from the Company's external auditor and the management's response;
- 7. to review the statement about the Company's internal control system as included in the Company's annual report prior to submission for the Board's approval;
- 8. to review the Company's financial reporting, financial controls, risk management and internal control systems;
- 9. to discuss the risk management and internal control system with the Company's management to ensure that management has performed its duty to have an effective system;
- 10. to consider major investigation findings on risk management and internal control matters as delegated by the Board or on its own initiative and management's response to these findings;
- 11. to review the financial and accounting policies and practices of the Group;
- 12. to review the external auditor's management letter, any material queries raised by the auditor to the management in respect of accounting records, financial accounts or systems of control and management's response;
- 13. to ensure that the Board will provide a timely response to the issues raised in the external auditor's management letter;
- 14. to ensure compliance with the laws and regulations relevant to the Group;
- 15. to report to the Board on that matters pursuant to the terms of reference of the Audit Committee and consider other topics as defined by the Board;
- 16. to review arrangements employees of the Company can use, in confidence, to raise concerns about possible improprieties in financial reporting, internal control or other matters;
- 17. to act as the key representative body for overseeing the Company's relations with the Company's external auditor; and
- 18. to review treasury risk compliance record on a quarterly basis.

During the year ended 30 April 2019, the Audit Committee had reviewed the Group's consolidated financial results for the year ended 30 April 2018, unaudited quarterly results for the three months ended 31 July 2018, interim results for the six months ended 31 October 2018, quarterly results for the nine months ended 31 January 2019 and discussed internal controls and financial reporting matters. The Audit Committee had also reviewed audited annual results for the financial year ended 30 April 2019, this annual report, and confirmed that this annual report complies with the applicable standards, the GEM Listing Rules, and other applicable legal requirements and that adequate disclosures have been made. There is no disagreement between the Directors and the Audit Committee regarding the selection and appointment of the external auditor. In addition, the Audit Committee has reviewed the Group's compliance with the Mandatory Provident Funds laws and regulations and confirmed that there had been no non-compliance thereof during the year ended 30 April 2019.

The Board is of the view that the Audit Committee has properly discharged its duties and responsibilities during the year ended 30 April 2019 and up to the date of this report.

During the year ended 30 April 2019, the Audit Committee had held four meetings.

The attendance records of the members of the Audit Committee are summarised below:

Number of attendance/ number of meetings

	meetings
Mr. Wong Man Hin, Raymond (Chairman)	4/4
Mr. Zheng Xuchen	3/4
Mr. Tang Yiu Wing (resigned on 1 June 2019)	4/4

#### **REMUNERATION COMMITTEE**

The Remuneration Committee comprises two members, namely Mr. Zheng Xuchen and Mr. Wong Man Hin, Raymond. All of them are INEDs of the Company.

With reference to the terms of reference of the Remuneration Committee, the primary responsibilities of the Remuneration Committee include the followings (for the complete terms of reference please refer to the Group's website http://www.zjuv8366.com or the website of the Stock Exchange):

- 1. to consult the chairman of the Board and/of chief executive about their remuneration proposals for other executive Directors;
- 2. to make recommendations to the Board on the Company's policy and structure for remuneration of Directors' and senior management of the Company and on the establishment of a formal and transparent procedure for developing remuneration policy;
- 3. to review and approve the management's remuneration proposals with reference to the Board's corporate goals and objectives;
- 4. to make recommendations to the Board on the remuneration packages of individual executive Directors and senior management;
- 5. to make recommendations to the Board on the remuneration of non-executive Directors;
- 6. to consider salaries paid by comparable companies, time commitment and responsibilities and employment conditions elsewhere in the Company and its subsidiaries;
- 7. to review and approve compensation payable to executive Directors and senior management for any loss or termination of office or appointment to ensure that it is consistent with contractual terms and is otherwise fair and not excessive;

- 8. to review and approve compensation arrangements relating to dismissal or removal of Directors for misconduct to ensure that they are consistent with contractual terms and are otherwise reasonable and appropriate; and
- 9. to ensure that no Directors or any of his/her associates is involved in deciding his/her own remuneration.

The members of the Remuneration Committee should meet at least once a year. During the year ended 30 April 2019, a meeting of the Remuneration Committee was held and has, inter alia, reviewed the remuneration packages for individual executive Directors and senior management and making recommendations to the Board.

The attendance records of the members of the Remuneration Committee are summarised below:

	attendance/ number of meetings
Mr. Tang Yiu Wing (Chairman) (resigned on 1 June 2019)	1/1
Mr. Zheng Xuchen	1/1
Mr. Wong Man Hin, Raymond	1/1

Number of

The Board is of the view that the Remuneration Committee has properly discharged its duties and responsibilities during the year ended 30 April 2019 and up to date of this report.

#### NOMINATION COMMITTEE

The Nomination Committee comprises three members, namely Mr. Zhou Ying (Chairman), Mr. Zheng Xuchen and Mr. Wong Man Hin, Raymond. Mr. Zheng Xuchen and Mr. Wong Man Hin, Raymond are INEDs of the Company.

With reference to the terms of reference the Nomination Committee, the primary responsibilities of the Nomination Committee include the followings (for the complete terms of reference please refer to the Group's website http://www.zjuv8366.com or the website of the Stock Exchange):

- to review the structure, size and composition (including the skills, knowledge and experience) of the Board and make recommendations on any proposed changes to the Board to complement the Company's corporate strategy;
- 2. to review the Company's board diversity policy and the progress on achieving the objectives set for implementing the said policy;
- 3. to identify individuals suitably qualified to become Board members and select or make recommendations to the Board on the selection of individuals nominated for directorships;

- 4. to assess the independence of INEDs; and
- 5. to make recommendations to the Board on the appointment or re-appointment of Directors and succession planning for Directors, in particular the chairman and the chief executive.

When making recommendations regarding the appointment of any proposed candidate to the Board or reappointment of any existing member(s) of the Board, the Nomination Committee shall consider a variety of factors including without limitation the following in assessing the suitability of the proposed candidate:

- a. Reputation for integrity.
- b. Qualifications including professional qualifications, skills, knowledge and experience that are relevant to the Company's business and corporate strategy.
- c. Willingness to devote adequate time to discharge duties as a Board member and other directorships and significant commitments.
- d. Diversity in all its aspects, including but not limited to gender, age (18 years or above), cultural and educational background, ethnicity, professional experience, skills, knowledge and length of service.
- e. Such other perspectives appropriate to the Company's business.

These factors are for reference only, and not meant to be exhaustive and decisive. The Nomination Committee may consider other factors so to ensure that the Board has a balance of skills, experience and diversity of perspectives appropriate to the requirements of the Company's business. The Nomination Committee has the discretion to nominate any person, as it considers appropriate.

The members of the Nomination Committee should meet at least once a year. During the year ended 30 April 2019, a meeting of the Nomination Meeting was held and has, inter alia, reviewed the structure, size and composition of the Board, assessed the independence of the INEDs and considered the Directors to retire and stand for re-election at the 2018 AGM. The Nomination Committee has also reviewed the board diversity policy as set out in the paragraph headed "Board Diversity Policy" above.

The attendance records of the members of the Nomination Committee are summarised below:

Number of attendance/ number of meetings

Mr. Zhou Ying (Chairman)

Mr. Zheng Xuchen

Mr. Wong Man Hin, Raymond

1/1

1/1

1/1

#### **LEGAL COMPLIANCE COMMITTEE**

The Legal Compliance Committee comprises two members, namely Mr. Zheng Xuchen and Mr. Wong Man Hin, Raymond. All of them are INEDs of the Company.

With reference to the terms of reference of the Legal Compliance Committee, the primary duties of the Legal Compliance Committee are to assist in overseeing our compliance with laws and regulations relevant to our business operations and to review the effectiveness of our regulatory compliance procedures and system.

The members of the Legal Compliance Committee should meet at least once a year. During the year ended 30 April 2019, a meeting of the Legal Compliance Committee was held and has, inter alia, reviewed the Company's regulatory compliance procedures and systems and compliance with the code and the other legal and regulatory requirements.

The attendance records of the members of the Legal Compliance Committee are summarised below:

	attendance/ number of meetings
Mr. Tang Yiu Wing (Chairman) (resigned on 1 June 2019)	1/1
Mr. Zheng Xuchen	1/1
Mr. Wong Man Hin, Raymond	1/1

#### **AUDITOR'S REMUNERATION**

During the year ended 30 April 2019, the Group engaged Elite Partners CPA Limited ("**Elite Partners**") as the Group's external auditor. The remuneration paid and payable to Elite Partners is set out as follows:

#### Fees paid/payable for the services rendered

Number of

	2019 (HK\$'000)	2018 (HK\$'000)
Statutory audit services	510	500
Non-statutory audit services	118	162
Total	628	662

#### **COMPANY SECRETARY**

Any executive Director will be the person to whom such external service provider can contact with. The Company appointed Ms. Hui Wai Man, Shirley ("Ms. Hui") as the company secretary of the Company from an external secretarial services provider.

During the year ended 30 April 2019, Ms. Hui has undertaken not less than 15 hours of relevant professional training in accordance with Rule 5.15 of the GEM Listing Rules.

#### COMPLIANCE OFFICER

Ms. Meng Ying, an executive Director, is the compliance officer of the Group. Please refer to the section "Biographical details of Directors and Senior Management" for her biographical information.

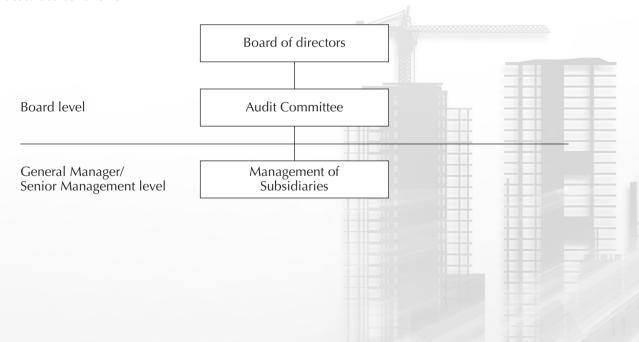
#### RISK MANAGEMENT AND INTERNAL CONTROL

The Board acknowledge that it is responsible for the risk management and internal control systems and reviewing their effectiveness. Such systems are designed to manage rather than eliminate the risk of failure to achieve business objectives, and can only provide reasonable and not absolute assurance against material misstatement or loss.

The Board has delegated its responsibilities (with relevant authorities) of risk management and internal control to the Audit Committee, who oversees management in the design, implementation and monitoring of the risk management and internal control systems.

#### Main features of the risk management and internal control systems

The risk management framework of the Group and main responsibilities of the members in the framework are described as follows:



Member	Main Responsibilities
The Board	<ul> <li>Set up goals for risk management strategy, assess and determine the nature and extent of risk acceptable to achieve the strategy goals;</li> <li>Establish and maintain a proper and effective risk management and internal control systems;</li> <li>Review the effectiveness of the risk management and internal control systems annually.</li> </ul>
Audit Committee	<ul> <li>Assist the Board in overseeing the risk level and the design and performance of the risk management and internal control systems;</li> <li>Discuss the risk management and internal control systems with the management, ensure the management has fulfilled its responsibility of establishing effective systems;</li> <li>Ensure that the internal audit function has sufficient resources for operation and has a proper position, review and supervise its performance;</li> <li>Keep updated of various major risks confronted by the Group and the risk management status, make decisions for effective risk control;</li> <li>Report the risk status of the Group and issues to be concerned or improved to the Board on a regular basis;</li> <li>Facilitate risk management and assessment, regularly appoint relevant accountable persons to implement risk assessment;</li> <li>Organise and promote the establishment of the risk management system at the group level;</li> <li>Review material risk assessment report and various risk management reports;</li> <li>Review major risk management measures, rectify and deal with the decisions made or actions adopted by relevant organizations or individuals beyond the risk management system;</li> <li>Engage relevant persons to organise and coordinate various departments and projects to carry out identification and assessment of significant risks at the group level, summarise and analyse such information, submit risk assessment and various risk management reports; and</li> <li>Carry out risk management for other major issues.</li> </ul>

Member	Main Responsibilities		
Management of subsidiaries	<ul> <li>Ensure that the subsidiaries carry out the risk assessment in compliance with the risk assessment manual formulated by the Group;</li> <li>Review and approve the risk assessment results of the subsidiaries in respect of the business;</li> <li>Ensure that the subsidiaries implement effective risk management;</li> <li>Monitor the principal business risks confronted by the subsidiaries and the effectiveness of relevant risk management measures;</li> <li>Allocate resources such as fund and workforce to the subsidiaries for implementation of the risk assessment projects.</li> </ul>		

#### The process used to identify, assess and management of principal risks

The risk management process of the Group is described as follows:

Risk identification	_	identify the current risks confronted.
Risk analysis	_	conduct analysis on the risk including the impact extent and possibility of occurrence.
Risk response	_	choose a proper risk response method and develop a risk mitigation strategy.
Control measures	_	propose up-to-date internal control measures and policy and process.
Risk control	_	continuously monitor the risks identified and implement relevant internal control measures to ensure the effective operation of the risk response strategy.
Risk management report	_	summarise results of risk assessment and analysis and internal audit, formulate and report an action plan.

# The process used to review the effectiveness of the risk management and internal control systems and to resolve material internal control defects:

The Group establishes a risk management information and communication channel that is functional within the whole basic risk control procedure, connects different levels in the reporting system and different departments and operation units, so as to ensure timely, accurate and complete communication of information, laying a solid foundation for the monitoring and improvement of risk management.

Different departments and business units of the Group regularly inspect and examine their own risk management process in order to locate the shortcomings and remedy the situation if possible. Their inspection and examination reports are delivered to the Group's risk management department in time.

The Board further considers that (i) there was no material issue relating to the Group's risk management and internal controls, including financial, operational and compliance controls and risk management functions of the Group; and (ii) that there were adequate staff with appropriate and adequate qualifications and experience, resources for accounting, internal audit and financial reporting functions, and adequate training programmes had been provided during the year ended 30 April 2019.

In addition, the Group has engaged a professional advisory firm of internal control to perform regular review of the internal control system of the Group for the year ended 30 April 2019 and the results were summarized and reported to the Audit Committee and the Board. The Board will continue to strive for a better control by way of consulting with the professional adviser and adopting the recommendations made by the firm.

#### REMUNERATION OF THE SENIOR MANAGEMENT

For the year ended 30 April 2019, the remuneration of the senior management is listed below by band:

**Number of individuals** 

HK\$500,001 to HK\$1,000,000

4

Details of the directors' remuneration and five highest paid individuals for the Relevant Period as regarded to be disclosed pursuant to the Code are provided in note 12 to the Consolidated Financial Statements in this report.

# DIRECTORS' AND AUDITOR'S RESPONSIBILITY FOR CONSOLIDATED FINANCIAL STATEMENTS

The Directors acknowledge and understand their responsibility for preparing the consolidated financial statements and to ensure that the consolidated financial statements of the Group are prepared in a manner which reflects the true and fair view of the state of affairs, results and cash flows of the Group and are in compliance with the relevant accounting standards and principles, applicable laws and disclosure provisions required of the GEM Listing Rules. The Directors are of the view that the consolidated financial statements of the Group for each financial year have been prepared on this basis.

To the best knowledge of the Directors, there are no uncertainties relating to events or conditions that may cast significant doubt upon the Company's ability to continue as a going concern, therefore the Directors continue to adopt the going concern approach in preparing the consolidated financial statements.

Statement of the Company's external auditor's responsibility in respect of the consolidated financial statements is set out in the Independent Auditor's Report of this report.

#### **GENERAL MEETINGS WITH SHAREHOLDERS**

The annual general meeting ("AGM") is a forum in which the Board and the shareholders communicate directly and exchange views concerning the affairs and overall performance of the Group, and its future developments, etc. At the AGM, the Directors (including INEDs) are available to attend to questions raised by the shareholders. The external auditor of the Company is also invited to be present at the AGM to address to queries of the shareholders concerning the audit procedures and the auditor's report.

The notice of AGM which shall be sent to the shareholders of the Company at least 20 clear business days prior to the meeting.

#### SHAREHOLDERS' RIGHTS

#### Convening of Extraordinary General Meeting on Requisition by Shareholders

Pursuant to article 64 of the Articles, the Board may, whenever it thinks fit, convene an extraordinary general meeting ("**EGM**"). EGMs shall also be convened on the requisition of one or more shareholders holding, at the date of deposit of the requisition, not less than one tenth of the paid up capital of the Company having the right of voting at general meetings. Such requisition shall be made in writing to the Board or the company secretary of the Company for the purpose of requiring an EGM to be called by the Board for the transaction of any business specified in such requisition. If, within 21 days of such deposit, the Board fails to proceed to convene such meeting, all reasonable expenses incurred by the acquisition(s) as a result of the failure of the Board shall be reimbursed to the requisition(s) by the Company.

#### **Procedures for Shareholders' Nomination of Directors**

Pursuant to article 113 of the Articles, no person, other than a retiring Director, shall, unless recommended by the Board for election, be eligible for election to the office of Director at any general meeting, unless notice in writing of the intention to propose that person for election as a Director and notice in writing by that person of his willingness to be elected shall have been lodged at the head office or at the registration office of the Company. The period for lodgment of the notices required under the Article will commence no earlier than the day after the dispatch of the notice of the general meeting appointed for such election and end no later than 7 days prior to the date of such general meeting and the minimum length of the period during which such notices to the Company may be given will be at least 7 days.

#### Procedures for directing shareholders' enquiries to the Board

Shareholders may direct their enquiries concerning their shareholdings to the Company's share registrars. Shareholders may also make a request for the Company's information to the extent that such information has been made publicly available by the Company. All written enquiries or requests may be forwarded to the Company's head office or by fax to (852) 2336 8862, or by email to info@zjuvholdings.com.

The addresses of the Company's head office and the Company's share registrars can be found in the section "Corporate Information" of this annual report.

# CORPORATE GOVERNANCE REPORT

#### **Investor Relations**

To ensure transparent and comprehensive disclosures to investors, the Group delivers information of the Group to the public through various channels, including general meeting, public announcement and financial reports. The investors are also able to access the latest news and information of the Group via our website (http://www.zjuv8366.com).

In order to maintain good and effective communication, the Company together with the Board extend their invitation to all shareholders and encourage them to attend the forthcoming AGM and all future general meetings.

The shareholders may also forward their enquiries and suggestions in writing to the Company to the followings:

Address:

Unit 1901, 19/F

Far East Finance Centre 16 Harcourt Road Admiralty

Hong Kong

Email:

info@zjuvholdings.com

## **Significant Changes in Constitutional Documents**

During the year ended 30 April 2019, there had been no significant changes in the constitutional documents of the Company.

The Board is pleased to present the annual report together with the audited consolidated financial statements for the year ended 30 April 2019.

## PRINCIPAL PLACE OF BUSINESS

The Company was incorporated as an exempted company with limited liability in the Cayman Islands on 20 May 2015. Its registered office and principal place of business are at Clifton House, 75 Fort Street, PO Box 1350 Grand Cayman KY1-1108, Cayman Islands and Unit 1901, 19/F., Far East Finance Centre, 16 Harcourt Road, Admiralty, Hong Kong, respectively.

#### PRINCIPAL ACTIVITIES AND BUSINESS REVIEW

The Company is an investment holding company and its subsidiaries are principally engaged in undertaking slope works, foundation works and other general building works in Hong Kong.

Further discussion and analysis of these activities as required by Schedule 5 to the Companies Ordinance (Chapter 622 of the laws of Hong Kong) (the "Companies Ordinance"), including a discussion of the principal risks and uncertainties facing the Group, environmental policies of the Group, compliance with laws and regulations by the Group, its relationship with customers, suppliers, subcontractors and employees and an indication of likely future developments in the Group's business, can be found in the Management Discussion and Analysis set out on pages 5 to 14 of this annual report. This discussion forms part of this directors' report.

### **SEGMENT INFORMATION**

An analysis of the Group's performance for the year ended 30 April 2019 by operating segment is set out in note 5 to the consolidated financial statements.

#### FINANCIAL SUMMARY

A summary of the results and of the assets and liabilities of the Group is set out on page 104 of this annual report.

### **RESULTS AND APPROPRIATIONS**

The results of the Group for the year ended 30 April 2019 are set out in the consolidated statement of profit or loss and other comprehensive income on page 49.

The Board did not recommend payment of final dividend to shareholders of the Company for the year ended 30 April 2019.

## PROPERTY, PLANT AND EQUIPMENT

Details of movements of the property, plant and equipment of the Group during the year ended 30 April 2019 are set out in note 13 to the consolidated financial statements.

### **SUBSIDIARIES**

Particulars of the Company's principal subsidiaries as at 30 April 2019 are set out in note 14 to the consolidated financial statements.

#### SHARE CAPITAL AND SHARE PREMIUM

The Company's total issued share capital as at 30 April 2019 was 1,440,000,000 ordinary shares of HK\$0.01 each.

Details of movements of the share capital and the share premium of the Company during the year ended 30 April 2019 are set out in note 22 to the consolidated financial statements.

#### **EMOLUMENT POLICY FOR DIRECTORS**

A remuneration committee is set up for reviewing the Group's emolument policy and structure for all remuneration of the Directors and senior management of the Group. The remunerations of the Directors are determined with reference to the economic situation, the market condition, the responsibilities and duties assumed by each Director as well as their individual performance.

## **CHARITABLE DONATIONS**

Charitable and other donation made by the Group during the year amounted to HK\$10,000 (2018: HK\$310,000).

### **RESERVES**

As of 30 April 2019, the reserves of the Company available for distribution, as calculated in accordance with the Companies Law Cap. 22 of Cayman Islands, was approximately HK\$31.7 million (2018: HK\$40.5 million) inclusive of share premium and retained earnings.

#### **DIRECTORS**

The Directors during the year ended 30 April 2019 and up to the date of this report were:

#### **Executive Directors**

Mr. Zhou Ying (Chairman and Chief Executive Officer)

Ms. Meng Ying (Compliance Officer)

## **Independent Non-Executive Directors**

Mr. Zheng Xuchen

Mr. Wong Man Hin, Raymond

Mr. Tang Yiu Wing (resigned on 1 June 2019)

The Directors' biographical details are set out in the section headed "Biographical Details of Directors and Senior Management" in this report.

Information regarding directors' emoluments is set out in note 12 to the consolidated financial statements.

An annual confirmation of independence pursuant to the requirements under Rule 5.09 of the GEM Listing Rules has been received from each of the INEDs.

## **DIRECTORS' SERVICE CONTRACT**

All Directors have entered into service agreements with the Company for a term commencing from 26 July 2017. All of these service agreements may be terminated earlier by no less than one month written notice served by either party on the other.

No director proposed for re-election at the forthcoming AGM has a service contract which is not determinable by the Group within one year without payment of compensation, other than statutory compensation.

Pursuant to Article 108 of the Articles, at each annual general meeting, one-third of the Directors for the time being (or, if their number is not a multiple of three (3), the number nearest to but not less than one-third) shall retire from office by rotation provided that every Director shall be subject to retirement at an annual general meeting at least once every three years. Ms. Meng Ying and Mr. Zheng Xuchen will retire from office as Directors at the forthcoming AGM, and being eligible, offer themselves for re-election.

Each of the executive Directors shall also be entitled to discretionary bonus to be determined by the Board based on, among other things, the performance of the individual directors and the overall financial position of the Group, and is subject to the recommendation of the remuneration committee of the Company.

#### **DISCLOSURE OF INTERESTS**

# A. Directors' and Chief Executives' Interests and Short Positions in Shares, Underlying Shares and Debentures

As at 30 April 2019, the interests and short positions of the Directors and chief executives of the Company in the shares, underlying shares and debentures of the Company or any of its associated corporations (within the meanings of Part XV of the Securities and Futures Ordinance (Chapter 571 of the laws of Hong Kong) (the "SFO")) which were notified to the Company and the Stock Exchange pursuant to Divisions 7 and 8 of Part XV of the SFO (including interests or short positions which any such director or chief executive is taken or deemed to have under such provision of the SFO) or which were required pursuant to Section 352 of the SFO, to be entered in the register of members of the Company, or which were required, pursuant to standard of dealings by Directors as referred to the Listing Rules, to be notified to the Company and the Stock Exchange were as follows:

## (i) Long position in the Company's shares

Name of Director	Capacity/Nature	Number of shares held/ interested	Percentage of shareholding
Mr. Zhou Ying	Interest of a controlled corporation (Note 1)	1,080,000,000	75%

Note 1:

Mr. Zhou Ying beneficially owns the entire issued share capital of Century Investment Holdings Limited, which wholly owns the shares in United Financial Holdings Group Limited. Therefore, Mr. Zhou Ying is deemed or taken to be interested in all the shares of the Company held by United Financial Holdings Group Limited for the purpose of the SFO.

## (ii) Long position in the shares of associated corporations

Name of Director	Name of associated Corporation	Capacity/Nature	Number of shares held/ interested	Percentage of shareholding
Mr. Zhou Ying	United Financial Holdings Group Limited	Beneficial owner	1,000,000	100%
	Century Investment Holdings Limited	Interest of a controlled corporation	1	100%

Note:

Mr. Zhou Ying beneficially owns the entire issued share capital of Century Investment Holdings Limited, which wholly owns the shares in United Financial Holdings Group Limited. Therefore, Mr. Zhou Ying is deemed or taken to be interested in all the shares of the Company held by United Financial Holdings Group Limited for the purpose of the SFO.

# B. Substantial Shareholders' and Other Persons' Interests and Short Positions in Shares, Underlying Shares and Debentures

As at 30 April 2019, the interest and short positions of the person (other than the Directors or chief executive of the Company) or company which was required to be recorded in the register required to be kept under Section 336 of the SFO were as follows:

Name	Capacity/Nature	Number of shares held/ interested	Percentage of shareholding
United Financial Holdings Group Limited	Beneficial owner	1,080,000,000	75%
Century Investment Holdings Limited	Interest of a controlled corporation	1,080,000,000	75%

Save as disclosed above, as at 30 April 2019, no person, other than the Directors and chief executive of the Company whose interests are set out in the section "Directors' and Chief Executives' Interests and Short Positions in Shares, Underlying Shares and Debentures" above, had notified the Company of an interest or short position in the shares or underlying shares of the Company that was required to be recorded in the register required to be kept by the Company pursuant to Section 336 of the SFO.

#### MAJOR CUSTOMERS AND SUPPLIERS

The percentages of the Group's revenue and purchases attributable to major customers and suppliers are as follows:

	2019 %	2018
Percentage of revenue:		
From the five largest customers	95.4	90.30
From the largest customer	50.6	48.70
Percentage of construction material purchases and construction subcontracted:		
From the five largest suppliers	94.5	91.54
From the largest supplier	50.3	45.94

To the best of the Directors' knowledge, none of the Directors, their close associates, or any shareholder of the Company (which to the knowledge of the Directors own more than 5% of the issued shares of the Company) has an interest in the Group's five largest customers and suppliers.

#### **DIVIDEND POLICY**

The Company has adopted a dividend policy ("**Dividend Policy**"), pursuant to which the Company may distribute by way of (i) cash or (ii) shares as may be determined by the board of directors of the Company from time to time. The profit distribution policy of the Company is:

- (a) Profit distribution policy of the Company shall achieve continuity, stability and sustainability;
- (b) The Company targets a payout ratio with balance on distribution of profits and profits retained for business operation and future development;
- (c) Profit distribution of the Company shall take into account:
  - (i) the earnings per share of the Company;
  - (ii) the reasonable return in investment of the investors and the shareholders in order to provide incentive to them to continue to support the Company in their long-term development;
  - (iii) the financial conditions and business plan of the Company;
  - (iv) the market sentiment and circumstances.

## **DIRECTORS' INTERESTS IN CONTRACTS OF SIGNIFICANCE**

Save for the related party transactions disclosed in note 26 to the consolidated financial statements, no contract of significance to which the Company or any of its subsidiaries, holding company or fellow subsidiaries was a party and in which a Director or an entity connected with a Director had a material interests directly or indirectly subsisted at 30 April 2019 or at any time during the year ended 30 April 2019.

## MANAGEMENT CONTRACTS

No management contracts concerning the whole or any substantial part of the business of the Company were entered into or existed during the year ended 30 April 2019.

#### DIRECTORS' RIGHTS TO ACQUIRE SHARES OR DEBENTURES

Other than those disclosed under the paragraph headed "Share Option Scheme" and "Directors and Chief Executive's Interests and Short Positions in Shares, Underlying Shares and Debentures", at no time during the year ended 30 April 2019 were rights to acquire benefits by means of the acquisition of shares in or debentures of the Company granted to any Director or their respective close associates, or were any such rights exercised by them; or was the Company, its holding company, or any of its subsidiaries or fellow subsidiaries a party to any arrangement to enable the Directors to acquire such rights in any other body corporate.

#### CONNECTED TRANSACTIONS AND CONTINUING CONNECTED TRANSACTIONS

The Company had not entered into any connected transaction during the year ended 30 April 2019 which is required to be disclosed under the GEM Listing Rules. Related party transactions entered into by the Group during the year ended 30 April 2019, which constitute fully exempt continuing connected transactions under Chapter 20 of the GEM Listing Rules are disclosed in note 25 to the consolidated financial statements.

#### **INTERESTS IN COMPETING BUSINESS**

None of the Directors, controlling shareholders nor substantial shareholders of the Company nor their respective associates (as defined in the GEM Listing Rules) had held any position or had interest in any businesses or companies that were or might be materially competing with the business of the Group, or gave rise to any concern regarding conflict of interests during the year ended 30 April 2019.

## PURCHASE, SALE OR REDEMPTION OF THE COMPANY'S LISTED SECURITIES

Neither the Company nor any of its subsidiaries has purchased, sold or redeemed any of the Company's listed securities during the year ended 30 April 2019.

#### **SHARE OPTION SCHEME**

The Company has conditionally adopted a share option scheme on 15 October 2015 (the "Scheme"). The terms of the Scheme are in accordance with the provisions of Chapter 23 of the GEM Listing Rules. No share options has been granted since the adoption of the Scheme and there was no share option outstanding as at 30 April 2019.

The purpose of the Scheme is to attract and retain the best available personnel, to provide additional incentive to eligible participants and to promote the success of the business of the Group. Eligible participants of the share option scheme include employees (full-time and part-time), directors, consultants, advisers, distributors, contractors, suppliers, agents, customers, business partners or service providers of the Group.

The Company may grant options in respect of up to 144,000,000 shares, representing 10% of the total issued shares of the Company as at the date of this report. The total number of shares issued and to be issued upon exercise of options granted to any participant (including both exercised and outstanding options) under the Scheme, in any 12-month period up to the date of grant shall not exceed 1% of the shares in issue.

An offer for the grant of options must be accepted within seven days inclusive of the day on which such offer was made. The amount payable by the grantee of an option to the Company on acceptance of an offer for the grant of option(s) is HK\$1. An option may be exercised in accordance with the terms of the Scheme at any time during a period as the Board may determine which shall not exceed ten years from the date of grant subject to the provisions of early termination thereof.

The subscription price of a share in respect of any particular option granted under the Scheme shall be a price solely determined by the Board and notified to a participant and shall be at least the higher of: (i) the closing price of the Shares as stated in the Stock Exchange's daily quotations sheet on the date of grant of the option, which must be a business day; (ii) the average closing prices of the shares as stated in the Stock Exchange's daily quotations sheets for the five business days immediately preceding the date of grant of the option; and (iii) the nominal value of a Share on the date of grant of the option. For the purpose of calculating the subscription price, where the Company has been listed on the Stock Exchange for less than five business days, the new issue price shall be used as the closing price for any business day falling within the period before listing.

The Scheme will remain in force for a period of ten years commencing on the date of adoption, being 15 October 2015, and shall expire at the close of business on the business day immediately preceding the tenth anniversary thereof unless terminated earlier by the shareholders of the Company in general meeting.

#### PERMITTED INDEMNITY

During the year ended 30 April 2019, the Company has arranged Directors' and officers' liability insurance for all Directors and senior management of the Company. The insurance covers the corresponding costs, charges, expenses and liabilities for legal action of corporate activities against them.

#### **PRE-EMPTIVE RIGHTS**

There is no provisions for pre-emptive rights under the Articles or the laws of the Cayman Islands which would oblige the Company to offer new shares on a pro-rata basis to existing shareholders.

#### **EVENTS AFTER REPORTING PERIOD**

On 8 May 2019, the Company allotted and issued 137,200,000 new ordinary shares at a price of HK\$0.365 per share to not less than six individual investors, who are independent third parties by way of placing of new shares under general mandate raising HK\$48,946,000 (net of expenses) for financing the expansion of the 5G business; the future expansion of the existing construction business and future business opportunity to be identified by the Group and general working capital of the Group.

Save as disclosed above, there was no material subsequent event during the period from 1 May 2019 to the date of this annual report.

#### **PUBLIC FLOAT**

To the best knowledge of the Directors and based on information that is publicly available to the Company, the Company has maintained sufficient public float as of the date of this annual report as required under the GEM Listing Rules.

#### **CHANGE OF AUDITORS**

On 20 June 2019, Grant Thornton Hong Kong Limited resigned and Elite Partners CPA Limited ("**Elite Partners**") was appointed as the auditors of the Company and its subsidiaries.

#### **AUDITORS**

Elite Partners shall retire in the forthcoming AGM and, being eligible, offer itself for re-appointment. A resolution for the re-appointment of Elite Partners as auditor of the Company will be proposed at the forthcoming AGM.

On behalf of the Board **Zhejiang United Investment Holdings Group Limited Zhou Ying** 

Chairman and Executive Director

Hong Kong, 25 July 2019



## To the members of Zhejiang United Investment Holdings Group Limited

(incorporated in the Cayman Islands with limited liability)

## **OPINION**

We have audited the consolidated financial statements of Zhejiang United Investment Holdings Group Limited (the "Company") and its subsidiaries (together, the "Group") set out on pages 49 to 103, which comprise the consolidated statement of financial position as at 30 April 2019, and the consolidated statement of profit or loss and other comprehensive income, the consolidated statement of changes in equity and the consolidated statement of cash flows for the year then ended, and notes to the consolidated financial statements, including a summary of significant accounting policies.

In our opinion, the consolidated financial statements give a true and fair view of the consolidated financial position of the Group as at 30 April 2019, and of its consolidated financial performance and its consolidated cash flows for the year then ended in accordance with Hong Kong Financial Reporting Standards ("HKFRSs") issued by the Hong Kong Institute of Certified Public Accountants (the "HKICPA") and have been properly prepared in compliance with the disclosure requirements of Hong Kong Companies Ordinance.

#### **BASIS FOR OPINION**

We conducted our audit in accordance with Hong Kong Standards on Auditing ("HKSAs") issued by the HKICPA. Our responsibilities under those standards are further described in the "Auditor's Responsibilities for the Audit of the Consolidated Financial Statements" section of our report. We are independent of the Group in accordance with the HKICPA's Code of Ethics for Professional Accountants (the "Code"), and we have fulfilled our other ethical responsibilities in accordance with the Code. We believe that the audit evidence we have obtained is sufficient and appropriate to provide a basis for our opinion.

#### **KEY AUDIT MATTERS**

Key audit matters are those matters that, in our professional judgment, were of most significance in our audit of the consolidated financial statements of the current year. These matters were addressed in the context of our audit of the consolidated financial statements as a whole, and in forming our opinion thereon, and we do not provide a separate opinion on these matters.

## **KEY AUDIT MATTERS (CONTINUED)**

## **Key Audit Matter**

#### How the matter was addressed in our audit

## **Accounting for construction contracts**

Refer to notes 2.6, 2.8, 4(a) and 16 to the consolidated financial statements.

The Group recognised contract revenue and direct costs of HK\$158,401,000 and HK\$153,018,000 respectively from construction contracts for the year ended 30 April 2019, and recorded contract assets and contract liabilities of HK\$23,186,000 and HK\$2,490,000 respectively as at 30 April 2019.

The Group's revenue and direct costs of construction contracts are recognised by reference to the stage of completion of the construction contact at the end of the reporting period with reference to the progress certificates issued by the customers and their agents. They are significant to the consolidated financial statements as a whole and significant management's estimations and judgments required in estimating the contract revenue, contract costs and variation works which may have an impact on the stage of completion of the construction contracts and the corresponding profit taken.

Our procedures in relation to the construction contracts included:

- understood the basis of estimation of the budgets through discussion with the management who are responsible for reviewing budgeted costs and budgeted revenue of the construction contracts, and evaluated the reasonableness of the estimated profit margins by taking into account of the profit margins of historical similar projects;
- inspected the terms and conditions of construction contracts such as contract sum, construction period, performance obligations, payment schedule, retention and warranty clauses, etc.;
- assessed and checked the accuracy of the budgeted construction revenue by agreeing to contracts sum or variation orders as set out in the construction contracts, the agreements entered with customers;
- validated the progress certificates issued by the customers or their agents, including the certified contract work and variation orders, if any, and examined, on a sample basis, the progress certificates issued by the customers or their agents and the actual costs incurred on construction works during the reporting period; and
- tested, on a sample basis, the contract costs incurred to date to supporting documents including the subcontractor payment certificates and suppliers' invoices, etc.

## **KEY AUDIT MATTERS (CONTINUED)**

## **Key Audit Matter**

## How the matter was addressed in our audit

## Impairment assessment of trade receivables and contract assets

Refer to notes 2.5, 4(b), 15 and 16 to the consolidated financial statements.

As at 30 April 2019, the carrying amounts of the Group's trade receivables and contract assets amounted to HK\$15,360,000 and HK\$23,186,000 respectively.

Management estimate the impairment assessment of the trade receivables and contract assets using the expected credit loss model as stipulated in Hong Kong Financial Reporting Standard 9: Financial Instrument. It requires a high level of management judgment and estimates, whereby the management considers specific factors including the age of the balances, historical payment patterns and any other relevant information concerning the creditworthiness of the counterparties adopted for forward-looking specific to the debtors and the economic environment. Given the significant judgment and estimates used in assessing the provision for impairment of the trade receivables and contract assets, it is considered significant to our audit. Management concluded no provision for impairment of trade receivables and contract assets is recognised for the year ended 30 April 2019.

Our audit procedures in relation to impairment of trade receivables and contract assets included:

- review, among others, the assessment of the Group's controls over the collection process and assessment of provision for impairment at end of each reporting period. On a sample basis, we confirmed the receivable balances with the related counterparties directly in writing;
- assessed the ageing of selected trade receivables and contract assets by checking to the related supporting documentations;
- evaluated management's judgment and estimates in assessing the recoverability of the trade receivables and contract assets, taking into account the historical cash collection patterns, our knowledge of the business environment and industry benchmarks, especially for those aged and overdue receivables; and
- checked the post year-end settlement up to the date of completing our audit.

45

# INFORMATION OTHER THAN THE CONSOLIDATED FINANCIAL STATEMENTS AND AUDITOR'S REPORT THEREON

The directors are responsible for the other information. The other information comprises all the information included in the annual report of the Company, other than the consolidated financial statements and our auditor's report thereon.

Our opinion on the consolidated financial statements does not cover the other information and we do not express any form of assurance conclusion thereon.

In connection with our audit of the consolidated financial statements, our responsibility is to read the other information and, in doing so, consider whether the other information is materially inconsistent with the consolidated financial statements or our knowledge obtained in the audit or otherwise appears to be materially misstated.

If, based on the work we have performed, we conclude that there is a material misstatement of this other information, we are required to report that fact. We have nothing to report in this regard.

## DIRECTORS' RESPONSIBILITIES FOR THE CONSOLIDATED FINANCIAL STATEMENTS

The directors are responsible for the preparation of the consolidated financial statements that give a true and fair view in accordance with HKFRSs issued by the HKICPA and the disclosure requirements of the Hong Kong Companies Ordinance, and for such internal control as the directors determine is necessary to enable the preparation of consolidated financial statements that are free from material misstatement, whether due to fraud or error.

In preparing the consolidated financial statements, the directors are responsible for assessing the Group's ability to continue as a going concern, disclosing, as applicable, matters related to going concern and using the going concern basis of accounting unless the directors either intend to liquidate the Group or to cease operations, or have no realistic alternative but to do so.

The directors are also responsible for overseeing the Group's financial reporting process. The audit committee of the Company ("Audit Committee") assists the directors in discharging their responsibilities in this regard.

# AUDITOR'S RESPONSIBILITIES FOR THE AUDIT OF THE CONSOLIDATED FINANCIAL STATEMENTS

Our objectives are to obtain reasonable assurance about whether the consolidated financial statements as a whole are free from material misstatement, whether due to fraud or error, and to issue an auditor's report that includes our opinion. We report our opinion solely to you, as a body, in accordance with our agreed terms of engagements and for no other purpose. We do not assume responsibility towards or accept liability to any other person for the contents of this report.

Reasonable assurance is a high level of assurance, but is not a guarantee that an audit conducted in accordance with HKSAs will always detect a material misstatement when it exists. Misstatements can arise from fraud or error and are considered material if, individually or in the aggregate, they could reasonably be expected to influence the economic decisions of users taken on the basis of these consolidated financial statements.

# AUDITOR'S RESPONSIBILITIES FOR THE AUDIT OF THE CONSOLIDATED FINANCIAL STATEMENTS (CONTINUED)

As part of an audit in accordance with HKSAs, we exercise professional judgment and maintain professional skepticism throughout the audit. We also:

- identify and assess the risks of material misstatement of the consolidated financial statements, whether due to fraud or error, design and perform audit procedures responsive to those risks, and obtain audit evidence that is sufficient and appropriate to provide a basis for our opinion. The risk of not detecting a material misstatement resulting from fraud is higher than for one resulting from error, as fraud may involve collusion, forgery, intentional omissions, misrepresentations, or the override of internal control.
- obtain an understanding of internal control relevant to the audit in order to design audit procedures that
  are appropriate in the circumstances, but not for the purpose of expressing an opinion on the
  effectiveness of the Group's internal control.
- evaluate the appropriateness of accounting policies used and the reasonableness of accounting estimates and related disclosures made by the directors.
- conclude on the appropriateness of the directors' use of the going concern basis of accounting and, based on the audit evidence obtained, whether a material uncertainty exists related to events or conditions that may cast significant doubt on the Group's ability to continue as a going concern. If we conclude that a material uncertainty exists, we are required to draw attention in our auditor's report to the related disclosures in the consolidated financial statements or, if such disclosures are inadequate, to modify our opinion. Our conclusions are based on the audit evidence obtained up to the date of our auditor's report. However, future events or conditions may cause the Group to cease to continue as a going concern.
- evaluate the overall presentation, structure and content of the consolidated financial statements, including the disclosures, and whether the consolidated financial statements represent the underlying transactions and events in a manner that achieves fair presentation.
- obtain sufficient appropriate audit evidence regarding the financial information of the entities or business activities within the Group to express an opinion on the consolidated financial statements. We are responsible for the direction, supervision and performance of the group audit. We remain solely responsible for our audit opinion.

We communicate with the Audit Committee regarding, among other matters, the planned scope and timing of the audit and significant audit findings, including any significant deficiencies in internal control that we identify during our audit.

We also provide the Audit Committee with a statement that we have complied with relevant ethical requirements regarding independence, and to communicate with them all relationships and other matters that may reasonably be thought to bear on our independence, and where applicable, related safeguards.

# AUDITOR'S RESPONSIBILITIES FOR THE AUDIT OF THE CONSOLIDATED FINANCIAL STATEMENTS (CONTINUED)

From the matters communicated with the directors, we determine those matters that were of most significance in the audit of the consolidated financial statements of the current year and are therefore the key audit matters. We describe these matters in our auditor's report unless law or regulation precludes public disclosure about the matter or when, in extremely rare circumstances, we determine that a matter should not be communicated in our report because the adverse consequences of doing so would reasonably be expected to outweigh the public interest benefits of such communication.

### **Elite Partners CPA Limited**

Certified Public Accountants 10/F, 8 Observatory Road Tsim Sha Tsui Hong Kong

25 July 2019

Leung Man Kin

Practising Certificate No.: P07174

# CONSOLIDATED STATEMENT OF PROFIT OR LOSS AND OTHER COMPREHENSIVE INCOME

For the year ended 30 April 2019

	Notes	2019 HK\$'000	2018 HK\$′000
D	F	150 401	127.002
Revenue Direct costs	5	158,401 (153,018)	137,802 (135,980)
Gross profit		5,383	1,822
Other income	6	3,189	1,012
Administrative expenses		(21,456)	(13,480)
Finance costs	7	(12)	(12)
Loss before income tax	8	(12,896)	(10,658)
Income tax expense	9	(630)	(140)
Loss for the year		(13,526)	(10,798)
Other comprehensive expense, net of tax			
Items that may be reclassified subsequently to profit or loss:	:		
<ul> <li>Exchange differences on translation of financial statements</li> </ul>			
of foreign operations		(1,027)	_
Loss and total comprehensive expense for the year		(14,553)	(10,798)
		111/ (	111/ 1
Loss now share for loss attributable to	T.	HK cents	HK cents
Loss per share for loss attributable to			
equity holders of the Company Basic and diluted	11	(0.94)	(0.75)

# CONSOLIDATED STATEMENT OF FINANCIAL POSITION

As at 30 April 2019

	Notes	2019 HK\$'000	2018 HK\$'000
Non-current assets			
Property, plant and equipment	13	1,809	1,506
Current assets			
Trade and other receivables	15	78,264	71,856
Contract assets	16	23,186	_
Amounts due from customers on construction contracts	17	-	6,295
Tax recoverable		620	770
Bank deposit with original maturity more than three months	18		20,000
Cash and bank balances	18	33,682	19,115
		135,752	118,036
		,	
Current liabilities			
Trade and other payables	19	70,790	42,920
Contract liabilities	16	2,490	_
Amounts due to customers on construction contracts	17	-	1,413
Amount due to a director	20	1,202	2,261
Finance leases liabilities	21	23	23
		74,505	46,617
		7 4,303	+0,017
Net current assets		61,247	71,419
Total assets less current liabilities		63,056	72,925
Non-current liabilities		_	
Finance leases liabilities	21	4	27
Net assets		63,052	72,898
Capital and recovers			
Capital and reserves Share capital	22	14,400	14,400
Reserves	22	48,652	58,498
Total equity attributable to equity holders of the Company		63,052	72,898

The consolidated financial statements were approved and authorised for issue by the board of directors on 25 July 2019 and are signed on its behalf by:

Mr. Zhou Ying
Director

Ms. Meng Ying
Director

# CONSOLIDATED STATEMENT OF CHANGES IN EQUITY

For the year ended 30 April 2019

	Share Capital HK\$'000	Share Premium* HK\$'000	Merger Reserve* HK\$'000 (note)	Exchange Reserve* HK\$'000	Retained Earnings* HK\$'000	<b>Total</b> HK\$'000
Balance at 1 May 2017	14,400	24,457	18,001	_	26,838	83,696
Loss and total comprehensive expense for the year	_	-		-	(10,798)	(10,798)
Balance at 30 April 2018 Impact on initial application of	14,400	24,457	18,001	_	16,040	72,898
HKFRS 15 at 1 May 2018		_	_	_	4,707	4,707
Restated balance at 1 May 2018	14,400	24,457	18,001		20,747	77,605
Loss for the year Other comprehensive expenses for the year — Exchange differences on translation	-	-	-	-	(13,526)	(13,526)
of financial statements of foreign operations				(1,027)		(1,027)
Total comprehensive expense for the year				(1,027)	(13,526)	(14,553)
Balance at 30 April 2019	14,400	24,457	18,001	(1,027)	7,221	63,052

<sup>\*</sup> The total amounts of these balances represent "Reserves" in the consolidated statement of financial position.

Note: Merger reserve represents the difference between the share capital issued by the Company for acquisition of the subsidiaries pursuant to a reorganisation for the listing and the aggregate capital of the subsidiaries being acquired at the time of the reorganisation.

# CONSOLIDATED STATEMENT OF CASH FLOWS

For the year ended 30 April 2019

	2019 HK\$'000	2018 HK\$'000
Operating activities		
Loss before income tax	(13,526)	(10,658)
Adjustments for:	(13,320)	(10,030)
Interest income	(103)	(90)
Depreciation	659	219
Finance costs	12	12
Gain on disposal of property, plant and equipment	(2)	(63)
Operating loss before working capital changes	(12,960)	(10,580)
Changes in trade and other receivables	(15,883)	4,181
Changes in contract assets	(1,843)	
Changes in amounts due from customers on	·	
construction contracts	_	1,684
Changes in trade and other payables	27,871	25,899
Changes in contract liabilities	210	_
Changes in amounts due to customers on		
construction contracts	_	(5,878)
Cash (used in)/generated from operations	(2,605)	15,306
Income tax refund	150	768
	(2.4)	45.0-4
Net cash (used in)/generated from operating activities	(2,455)	16,074
Investing activities		
Interest income	103	90
Purchase of property, plant and equipment	(962)	(1,440)
Proceeds from disposal of property, plant and equipment	2	140
Decrease/(increase) in bank deposit with original maturity more than three months	20.000	(20,000)
	20,000	(20,000)
Increase in deposit paid	_	(45,000)
Not each gapayated from / (used in) investing a stilling	10 143	((( 210)
Net cash generated from/(used in) investing activities	19,143	(66,210)

# CONSOLIDATED STATEMENT OF CASH FLOWS

For the year ended 30 April 2019

	2019 HK\$'000	2018 HK\$'000
Financing activities		
(Repayment to)/advance from a director	(1,059)	2,261
Repayment of finance leases liabilities	(23)	(23)
Interest paid	(12)	(12)
Net cash (used in)/generated from financing activities	(1,094)	2,226
Net increase/(decrease) in cash and cash equivalents	15,594	(47,910)
Effect of foreign exchange rate changes	(1,027)	_
Cash and cash equivalents at the beginning of year	19,115	67,025
Cash and cash equivalents at the end of year		
represented by cash and bank balances	33,682	19,115



For the year ended 30 April 2019

#### 1. GENERAL INFORMATION

#### 1.1 General information

Zhejiang United Investment Holdings Group Limited (the "Company") was incorporated in the Cayman Islands on 20 May 2015 as an exempted company with limited liability and its shares have been listed on the GEM of The Stock Exchange on 2 November 2015 (the "Listing"). Its immediate and ultimate holding companies are United Financial Holdings Group Limited ("United Financial Holdings") and Century Investment Holdings Limited ("Century Investment"), respectively. United Financial Holdings was incorporated in Hong Kong and holds 75% of issued shares of the Company. United Financial Holdings is 100% owned by Century Investment, a company incorporated in the Cayman Islands and is wholly owned by Mr. Zhou Ying ("Mr. Zhou") (the "Controlling Shareholder").

The addresses of the registered office and the principal place of business of the Company are Unit 1901, 19/F., Far East Finance Centre, 16 Harcourt Road, Admiralty, Hong Kong. The Company is an investment holding company and its subsidiaries (collectively, the "Group") are principally engaged in undertaking slope works, foundation works and other general building works in Hong Kong.

The consolidated financial statements for the year ended 30 April 2019 were approved for issue by the board of directors on 25 July 2019.

#### 2. SUMMARY OF SIGNIFICANT ACCOUNTING POLICIES

## 2.1 Basis of preparation

These annual consolidated financial statements have been prepared in accordance with Hong Kong Financial Reporting Standards ("HKFRSs"), which collective term includes all applicable Hong Kong Financial Reporting Standards, Hong Kong Accounting Standards ("HKASs") and Interpretations issued by the Hong Kong Institute of Certified Public Accountants ("HKICPA") and the accounting principles generally accepted in Hong Kong.

The consolidated financial statements also comply with the applicable disclosure requirements of the Hong Kong Companies Ordinance and the applicable disclosure requirements of the Rules Governing the Listing of Securities on the GEM of The Stock Exchange ("GEM Listing Rules").

The significant accounting policies that have been used in the preparation of these consolidated financial statements are summarised below. These policies have been consistently applied to all the years presented unless otherwise stated. The adoption of new and amended HKFRSs and the impacts on the Group's consolidated financial statements, if any, are disclosed in note 3.

For the year ended 30 April 2019

## 2. SUMMARY OF SIGNIFICANT ACCOUNTING POLICIES (CONTINUED)

## 2.1 Basis of preparation (Continued)

The consolidated financial statements have been prepared on the historical cost basis.

The consolidated financial statements are presented in Hong Kong Dollars ("HK\$"), which is the functional currency of the Company and its subsidiaries, and all values are rounded to the nearest thousands ("HK\$'000"), except when otherwise indicated.

It should be noted that accounting estimates and assumptions are used in preparation of the consolidated financial statements. Although these estimates are based on management's best knowledge and judgement of current events and actions, actual results may ultimately differ from those estimates. The areas involving a higher degree of judgement or complexity, or areas where assumptions and estimates are significant are disclosed in note 4 to the consolidated financial statements.

#### 2.2 Basis of consolidation

The consolidated financial statements incorporate the financial statements of the Company and its subsidiaries. The financial statements of the subsidiaries are prepared for the same reporting period as the Company, using consistent accounting policies.

Subsidiaries are entities (including structured entities) over which the Group has control. The Group controls an entity when the Group is exposed to, or has rights to, variable returns from its involvement with the entity and has the ability to affect those returns through its power over the entity. Subsidiaries are fully consolidated from the date on which control is transferred to the Group. They are de-consolidated from the date that control ceases.

The Group includes the income and expenses of a subsidiary in the consolidated financial statements from the date it gains control until the date when the Group ceases to control the subsidiary.

Inter-company transactions, balances and unrealised gains on transactions between group companies are eliminated. Unrealised losses are also eliminated. Accounting policies of subsidiaries have been changed where necessary to ensure consistency with the policies adopted by the Group.

Changes in the Group's interests in subsidiaries that do not result in a loss of control are accounted for as equity transactions, whereby adjustments are made to the amounts of controlling interests within consolidated equity to reflect the change in relative interests, but no adjustments are made to goodwill and no gain or loss is recognised.

For the year ended 30 April 2019

## 2. SUMMARY OF SIGNIFICANT ACCOUNTING POLICIES (CONTINUED)

## 2.2 Basis of consolidation (Continued)

When the Group loses control of a subsidiary, the profit or loss on disposal is calculated as the difference between (i) the aggregate of the fair value of the consideration received and the fair value of any retained interest and (ii) the previous carrying amount of the assets (including goodwill), and liabilities of the subsidiary and any non-controlling interests. Where certain assets of the subsidiary are measured at revalued amounts or fair values and the related cumulative gain or loss has been recognised in other comprehensive income and accumulated in equity, the amounts previously recognised in other comprehensive income and accumulated in equity are accounted for as if the Company had directly disposed of the related assets (i.e., reclassified to profit or loss or transferred directly to retained earnings). The fair value of any investment retained in the former subsidiary at the date when control is lost is regarded as the fair value on initial recognition for subsequent accounting under HKFRS 9 "Financial Instruments" ("HKFRS 9")/HKAS 39 "Financial Instruments: Recognition and Measurement" ("HKAS 39") or, when applicable, the cost on initial recognition of an investment in an associate or a joint venture.

In the Company's statement of financial position, investments in subsidiaries are carried at cost less any impairment loss (see note 2.5) unless the subsidiary is held for sale or included in a disposal group. Cost is adjusted to reflect changes in consideration arising from contingent consideration amendments. Cost also includes direct attributable costs of investment.

The results of subsidiaries are accounted for by the Company on the basis of dividends received and receivable at the end of the reporting period. All dividends whether received out of the investee's pre or post-acquisition profits are recognised in the Company's profit or loss.

## 2.3 Property, plant and equipment

Property, plant and equipment are stated at cost less accumulated depreciation and impairment losses (see note 2.7). Cost includes expenditure that is directly attributable to the acquisition of the asset.

Depreciation on other assets is provided to write off the cost less their residual values over their estimated useful lives, using the straight-line method, at the following rates per annum:

Plant and machinery	30%
Motor vehicles	30%
Leasehold improvements	25%
Furniture and fixtures	20%

The assets' residual values, depreciation methods and useful lives are reviewed, and adjusted if appropriate, at each reporting date.

The gain or loss arising on retirement or disposal is determined as the difference between the sales proceeds and the carrying amount of the asset and is recognised in profit or loss.

Subsequent costs are included in the asset's carrying amount or recognised as a separate asset, as appropriate, only when it is probable that future economic benefits associated with the item will flow to the Group and the cost of the item can be measured reliably. The carrying amount of the replaced part is derecognised. All other costs, such as repairs and maintenance are charged to profit or loss during the financial period in which they are incurred.

For the year ended 30 April 2019

## 2. SUMMARY OF SIGNIFICANT ACCOUNTING POLICIES (CONTINUED)

#### 2.4 Financial instruments

## Recognition and derecognition

Financial assets and financial liabilities are recognised when the Group becomes a party to the contractual provisions of the financial instrument.

Financial assets are derecognised when the contractual rights to the cash flows from the financial asset expire, or when the financial asset and substantially all of its risks and rewards are transferred. A financial liability is derecognised when it is extinguished, discharged, cancelled or expires.

#### Financial assets

Policy applicable from 1 May 2018

Classification and initial measurement of financial assets

Except for those trade receivables and contract assets that do not contain a significant financing component and are measured at the transaction price in accordance with HKFRS 15, all financial assets are initially measured at fair value, in case of a financial asset not at fair value through profit or loss ("FVTPL"), plus transaction costs that are directly attributable to the acquisition of the financial asset. Transaction costs of financial assets carried at FVTPL are expensed in the consolidated statement of profit or loss and other comprehensive income.

Financial assets are classified into the following categories:

—	amortised	cost;

- FVTPL; or
- fair value through other comprehensive income ("FVOCI").

The classification is determined by both the entity's business model for managing the financial asset; and the contractual cash flow characteristics of the financial asset.

All income and expenses relating to financial assets that are recognised in profit or loss are presented within finance costs or other income.

For the year ended 30 April 2019

## 2. SUMMARY OF SIGNIFICANT ACCOUNTING POLICIES (CONTINUED)

## 2.4 Financial instruments (Continued)

### Financial assets (Continued)

Policy applicable from 1 May 2018 (Continued)

Subsequent measurement of financial assets

Debt investments — Financial assets at amortised cost

Financial assets are measured at amortised cost if the assets meet the following conditions (and are not designated as FVTPL):

- they are held within a business model whose objective is to hold the financial assets and collect its contractual cash flows; and
- the contractual terms of the financial assets give rise to cash flows that are solely payments of principal and interest on the principal amount outstanding.

After initial recognition, these are measured at amortised cost using the effective interest method. Interest income from these financial assets is included in other income in profit or loss. Discounting is omitted where the effect of discounting is immaterial. The Group's trade and other receivables and cash and bank balances fall into this category of financial instruments.

Policy applicable before 1 May 2018

Financial assets are classified into loans and receivables. Management determines the classification of its financial assets at initial recognition depending on the purpose for which the financial assets were acquired and where allowed and appropriate, re-evaluates this designation at each reporting date.

All financial assets are recognised when, and only when, the Group becomes a party to the contractual provisions of the instrument. When financial assets are recognised initially, they are measured at fair value, plus, in the case of investments not at FVTPL, directly attributable transaction costs.

For the year ended 30 April 2019

## 2. SUMMARY OF SIGNIFICANT ACCOUNTING POLICIES (CONTINUED)

### 2.4 Financial instruments (Continued)

### Financial assets (Continued)

Policy applicable before 1 May 2018 (Continued)

Derecognition of financial assets occurs when the rights to receive cash flows from the investments expire or are transferred and substantially all of the risks and rewards of ownership have been transferred.

At each reporting date, financial assets are reviewed to assess whether there is objective evidence of impairment. If any such evidence exists, impairment loss is determined and recognised based on the classification of the financial asset.

#### Loans and receivables

Loans and receivables are non-derivative financial assets with fixed or determinable payments that are not quoted in an active market. Loans and receivables are subsequently measured at amortised cost using the effective interest method, less any impairment losses. Amortised cost is calculated taking into account any discount or premium on acquisition and includes fees that are an integral part of the effective interest rate and transaction cost.

#### Financial liabilities

Policy applicable from 1 May 2018

Classification and measurement of financial liabilities

The Group's financial liabilities include trade and other payables.

Financial liabilities are initially measured at fair value, and, where applicable, adjusted for transaction costs. Subsequently, financial liabilities are measured at amortised cost using the effective interest method.

All interest-related charges and that are reported in profit or loss are included within finance costs.

Policy applicable before 1 May 2018

The Group's financial liabilities include trade and other payables, amount due to a director and finance lease liabilities.

Financial liabilities are recognised when the Group becomes a party to the contractual provisions of the instrument. All interest related charges are recognised as an expense in profit or loss.

A financial liability is derecognised when the obligation under the liability is discharged or cancelled or expires.

Where an existing financial liability is replaced by another from the same lender on substantially different terms, or the terms of an existing liability are substantially modified, such an exchange or modification is treated as a derecognition of the original liability and the recognition of a new liability, and the difference in the respective carrying amount is recognised in profit or loss.

For the year ended 30 April 2019

## 2. SUMMARY OF SIGNIFICANT ACCOUNTING POLICIES (CONTINUED)

## 2.5 Impairment of financial assets

Policy applicable from 1 May 2018

HKFRS 9's impairment requirements use more forward looking information to recognise expected credit losses ("ECL") — the "ECL model". Instruments within the scope included loans and other debt-type financial assets measured at amortised cost, trade receivables and contract assets recognised and measured under HKFRS 15.

The Group considers a broader range of information when assessing credit risk and measuring ECL, including past events, current conditions, reasonable and supportable forecasts that affect the expected collectability of the future cash flows of the instrument.

In applying this forward looking approach, a distinction is made between:

- financial instruments that have not deteriorated significantly in credit quality since initial recognition or that have low credit risk ("Stage 1"); and
- financial instruments that have deteriorated significantly in credit quality since initial recognition and whose credit risk is not low ("Stage 2").

"Stage 3" would cover financial assets that have objective evidence of impairment at the reporting date.

"12-month ECL" are recognised for the Stage 1 category while "lifetime ECL" are recognised for the Stage 2 category.

Measurement of the ECL is determined by a probability-weighted estimate of credit losses over the expected life of the financial instrument.

Trade receivables and contract assets

For trade receivables and contract assets, the Group applies a simplified approach in calculating ECL and recognises a loss allowance based on lifetime ECL at each reporting date. These are the expected shortfalls in contractual cash flows, considering the potential for default at any point during the life of the financial assets. In calculating the ECL, the Group has established a provision matrix that is based on its historical credit loss experience and external indicators, adjusted for forward looking factors specific to the debtors and the economic environment.

To measure the ECL, trade receivables and contract assets have been grouped based on shared credit risk characteristics and the days past due. The contract assets relate to unbilled work in progress have substantially the same risk characteristics as the trade receivables for the same types of contracts. The Group has therefore concluded that the ECL rates for trade receivables are a reasonable approximation of the loss rates for the contract assets.

Other financial assets measured at amortised cost

The Group measures the loss allowance for other financial assets at amortised cost equal to 12-month ECL when they do not have significant increase in credit risk since initial recognition.

For the year ended 30 April 2019

## 2. SUMMARY OF SIGNIFICANT ACCOUNTING POLICIES (CONTINUED)

## 2.5 Impairment of financial assets (Continued)

Policy applicable before 1 May 2018

At each reporting date, financial assets other than at FVTPL are reviewed to determine whether there is any objective evidence of impairment.

Objective evidence of impairment of individual financial assets includes observable data that comes to the attention of the Group about one or more of the following loss events:

- significant financial difficulty of the debtor;
- a breach of contract, such as a default or delinquency in interest or principal payments;
- it becoming probable that the debtor will enter bankruptcy or other financial reorganisation;
- significant changes in the technological, market, economic or legal environment that have an adverse effect on the debtor; and
- the disappearance of an active market for that financial asset because of financial difficulties.

Loss events in respect of a group of financial assets include observable data indicating that there is a measurable decrease in the estimated future cash flows from the group of financial assets. Such observable data including but not limited to adverse changes in the payment status of debtors in the group and, national or local economic conditions that correlate with defaults on the assets in the group.



For the year ended 30 April 2019

## 2. SUMMARY OF SIGNIFICANT ACCOUNTING POLICIES (CONTINUED)

## 2.5 Impairment of financial assets (Continued)

Policy applicable before 1 May 2018 (Continued)

Financial assets carried at amortised cost

If there is objective evidence that an impairment loss on loans and receivables carried at amortised cost has been incurred, the amount of the loss is measured as the difference between the asset's carrying amount and the present value of estimated future cash flows (excluding future credit losses that have not been incurred) discounted at the financial asset's original effective interest rate (i.e. the effective interest rate computed at initial recognition). The amount of the loss is recognised in profit or loss of the period in which the impairment occurs.

If, in a subsequent period, the amount of the impairment loss decreases and the decrease can be related objectively to an event occurring after the impairment was recognised, the previously recognised impairment loss is reversed to the extent that it does not result in a carrying amount of the financial asset exceeding what the amortised cost would have been had the impairment not been recognised at the date the impairment is reversed. The amount of the reversal is recognised in profit or loss of the period in which the reversal occurs.

Impairment losses on financial assets other than financial assets at FVTPL and trade receivables that are stated at amortised cost, are written off against the corresponding assets directly. Where the recovery of trade receivables is considered doubtful but not remote, the impairment losses for doubtful receivables are recorded using an allowance account. When the Group is satisfied that recovery of trade receivables is remote, the amount considered irrecoverable is written off against trade receivables directly and any amounts held in the allowance account in respect of that receivable are reversed. Subsequent recoveries of amounts previously charged to the allowance account are reversed against the allowance account. Other changes in the allowance account and subsequent recoveries of amounts previously written off directly are recognised in profit or loss.

### 2.6 Contract assets and contract liabilities

A contract asset is recognised when the Group recognises revenue (see note 2.13) before being unconditionally entitled to the consideration under the payment terms set out in the contract. Contract assets are assessed for ECL in accordance with the policy set out in note 2.5 and are reclassified to receivables when the right to the consideration has become unconditional.

A contract liability is recognised when the customer pays consideration before the Group recognises the related revenue (see note 2.13). A contract liability would also be recognised if the Group has an unconditional right to receive consideration before the Group recognises the related revenue. In such cases, a corresponding receivable would also be recognised.

For a single contract with the customer, either a net contract asset or a net contract liability is presented. For multiple contracts, contract assets and contract liabilities of unrelated contracts are not presented on a net basis.

For the year ended 30 April 2019

## 2. SUMMARY OF SIGNIFICANT ACCOUNTING POLICIES (CONTINUED)

## 2.7 Impairment of non-financial assets

Property, plant and equipment and the Company's investment in subsidiaries are subject to impairment testing. They are tested for impairment whenever there are indications that the asset's carrying amount may not be recoverable.

An impairment loss is recognised as an expense immediately for the amount by which the asset's carrying amount exceeds its recoverable amount. Recoverable amount is the higher of fair value, reflecting market conditions less costs of disposal, and value in use. In assessing value in use, the estimated future cash flows are discounted to their present value using a pre-tax discount rate that reflects current market assessment of time value of money and the risk specific to the asset.

For the purposes of assessing impairment, where an asset does not generate cash inflows largely independent from those from other assets, the recoverable amount is determined for the smallest Group of assets that generate cash inflows independently (i.e., a cash-generating unit). As a result, some assets are tested individually for impairment and some are tested at cash-generating unit level.

An impairment loss is reversed if there has been a favorable change in the estimates used to determine the asset's recoverable amount and only to the extent that the asset's carrying amount does not exceed the carrying amount that would have been determined, net of depreciation or amortisation, if no impairment loss had been recognised.

### 2.8 Construction contracts

Construction contracts are contracts specifically negotiated for the construction of an asset or a combination of assets where the customer is able to specify the major structural elements of the design.

The Group's construction contracts are at fixed prices. The accounting policy for contract revenue is set out in note 2.13.

When the outcome of a construction contract can be estimated reliably, contract costs are recognised as an expense by reference to the stage of completion of the contract at the reporting date. When it is probable that total contract costs will exceed total contract revenue, the expected loss is recognised as an expense immediately. When the outcome of a construction contract cannot be estimated reliably, contract costs are recognised as an expense in the period in which they are incurred.

Construction contracts in progress at the reporting date are recorded in the consolidated statement of financial position at the net amount of costs incurred plus recognised profit less recognised losses and progress billings, and are presented as "contract assets" or "contract liabilities". Progress billings not yet paid by customers are included in the consolidated statement of financial position under "Trade and other receivables".

For the year ended 30 April 2019

## 2. SUMMARY OF SIGNIFICANT ACCOUNTING POLICIES (CONTINUED)

## 2.9 Cash and cash equivalents

Cash and cash equivalents include cash at bank and in hand, demand deposits with banks and short term highly liquid investments with original maturities of three months or less that are readily convertible into known amounts of cash and which are subject to an insignificant risk of changes in value. For the purpose of the consolidated statement of cash flows presentation, cash and cash equivalents which are repayable on demand and form an integral part of the Group's cash management.

#### 2.10 Leases

An arrangement, comprising a transaction or a series of transactions, is or contains a lease if the Group determines that the arrangement conveys a right to use a specific asset or assets for an agreed period of time in return for a payment or a series of payments. Such a determination is made based on an evaluation of the substance of the arrangement and is regardless of whether the arrangement takes the legal form of a lease.

## Classification of assets leased to the Group

Assets that are held by the Group under leases which transfer to the Group substantially all the risks and rewards of ownership are classified as being held under finance leases. Leases which do not transfer substantially all the risks and rewards of ownership to the Group are classified as operating leases.

## Operating lease charges as the lessee

Where the Group has the right to use of assets held under operating leases, payments made under the leases are charged to the consolidated statement of profit or loss and other comprehensive income on a straight line basis over the lease terms except where an alternative basis is more representative of the time pattern of benefits to be derived from the leased assets. Lease incentives received are recognised in profit or loss as an integral part of the aggregate net lease payments made. Contingent rental are charged to profit or loss in the accounting period in which they are incurred.

#### Assets acquired under finance leases

Where the Group acquires the use of assets under finance leases, the amounts representing the fair value of the leased asset, or, if lower, the present value of the minimum lease payments of such assets, are included in property, plant and equipment and the corresponding liabilities, net of finance charges, are recorded as obligation under finance leases.

Subsequent accounting for assets held under finance lease agreements corresponds to those applied to comparable acquired assets. The corresponding finance lease liability is reduced by lease payments less finance charges.

Finance charges implicit in the lease payments are charged to profit or loss over the period of the leases so as to produce an approximately constant periodic rate of charge on the remaining balance of the obligations for each accounting period.

For the year ended 30 April 2019

## 2. SUMMARY OF SIGNIFICANT ACCOUNTING POLICIES (CONTINUED)

#### 2.10 Leases (Continued)

## Assets leased out under operating leases as the lessor

Assets leased out under operating leases are measured and presented according to the nature of the assets. Initial direct costs incurred in negotiating and arranging an operating lease are added to the carrying amount of the leased asset and recognised as an expense over the lease term on the same basis as the rental income.

Rental income receivable from operating leases is recognised in profit or loss on a straight-line basis over the periods covered by the lease term, except where an alternative basis is more representative of the time pattern of benefits to be derived from the use of the leased asset. Contingent rentals are recognised as income in the accounting period in which they are earned.

## 2.11 Provisions, contingent liabilities and contingent assets

Provisions are recognised when the Group has a present obligation (legal or constructive) as a result of a past event, and it is probable that an outflow of economic benefits will be required to settle the obligation and a reliable estimate of the amount of the obligation can be made. Where the time value of money is material, provisions are stated at the present value of the expenditure expected to settle the obligation.

All provisions are reviewed at each reporting date and adjusted to reflect the current best estimate.

Where it is not probable that an outflow of economic benefits will be required, or the amount cannot be estimated reliably, the obligation is disclosed as a contingent liability, unless the probability of outflow of economic benefits is remote. Possible obligations, whose existence will only be confirmed by the occurrence or non-occurrence of one or more future uncertain events not wholly within the control of the Group, are also disclosed as contingent liabilities unless the probability of outflow of economic benefits is remote.

Probable inflows of economic benefits to the Group that do not yet meet the recognition criteria of an asset are considered contingent assets.

## 2.12 Share capital

Ordinary shares are classified as equity. Share capital is determined using the nominal value of shares that have been issued.

Any transaction costs associated with the issuing of shares are deducted from share premium (net of any related income tax benefit) to the extent they are incremental costs directly attributable to the equity transaction.

For the year ended 30 April 2019

## 2. SUMMARY OF SIGNIFICANT ACCOUNTING POLICIES (CONTINUED)

## 2.13 Revenue recognition

Revenue arises mainly from the provision of performing slope works and foundation works in Hong Kong.

To determine whether to recognise revenue, the Group follows a 5-step process:

- 1. Identifying the contract with a customer
- 2. Identifying the performance obligations
- 3. Determining the transaction price
- 4. Allocating the transaction price to the performance obligations
- 5. Recognising revenue when/as performance obligation(s) are satisfied

In all cases, the total transaction price for a contract is allocated amongst the various performance obligations based on their relative stand-alone selling prices. The transaction price for a contract excludes any amounts collected on behalf of third parties.

Revenue is recognised either at a point in time or over time, when (or as) the Group satisfies performance obligations by transferring the promised goods or services to its customers.

Further details of the Group's revenue and other income recognition policies are as follows:

## **Construction contracts**

Revenue from construction contracts are recognised over time as the Group's performance creates and enhances an asset that the customer controls. The progress towards complete satisfaction of a performance obligation is measured based on input method, i.e. the costs incurred up to date compared with the total budgeted costs, which depict the Group's performance towards satisfying the performance obligation.

Contract costs are recognised when incurred. When the outcome of the contract cannot be reasonably measured, revenue is recognised only to the extent of contract costs incurred that are expected to be recovered.

Incremental cost of obtaining a contract is capitalised if the Group expects to recover those costs, unless the amortisation period for such costs would be one year or less. Costs that will be incurred regardless of whether the contract is obtained are expensed as they are incurred.

### Interest income

Interest income is recognised as it accrues using the effective interest method.

## Rental income

Rental income is recognised on a straight-line basis over the terms of the relevant leases.

For the year ended 30 April 2019

## 2. SUMMARY OF SIGNIFICANT ACCOUNTING POLICIES (CONTINUED)

## 2.14 Employee benefits

#### Retirement benefits

Retirement benefits to employees are provided through defined contribution plans.

The Group operates a defined contribution retirement benefit plan under the Mandatory Provident Fund Schemes Ordinance, for all of its employees who are eligible to participate in the MPF Scheme. Contributions are made based on a percentage of the employees' basic salaries.

Contributions are recognised as an expense in profit or loss as employees render services during the year. The Group's obligations under these plans are limited to the fixed percentage contributions payable.

The employees of the Company's subsidiaries which operate in the People's Republic of China ("PRC") are required to participate in a central pension scheme operated by the local municipal government. These subsidiaries are required to contribute a certain percentage of its payroll costs to the central pension scheme. The contributions are charged to profit or loss as they become payable in accordance with the rules of the central pension scheme.

## Short-term employee benefits

Employee entitlements to annual leave are recognised when they accrue to employees. A provision is made for the estimated liability for annual leave as a result of services rendered by employees up to the reporting date.

Non-accumulating compensated absences such as sick leave and maternity leave are not recognised until the time of leave.

## 2.15 Accounting for income taxes

Income tax comprises current tax and deferred tax.

Current income tax assets and/or liabilities comprise those obligations to, or claims from, fiscal authorities relating to the current or prior reporting period, that are unpaid at the reporting date. They are calculated according to the tax rates and tax laws applicable to the fiscal periods to which they relate, based on the taxable profit for the year. All changes to current tax assets or liabilities are recognised as a component of tax expense in profit or loss.

Deferred tax is calculated using the liability method on temporary differences at the reporting date between the carrying amounts of assets and liabilities in the consolidated financial statements and their respective tax bases. Deferred tax liabilities are generally recognised for all taxable temporary differences. Deferred tax assets are recognised for all deductible temporary differences, tax losses available to be carried forward as well as other unused tax credits, to the extent that it is probable that taxable profit, including existing taxable temporary differences, will be available against which the deductible temporary differences, unused tax losses and unused tax credits can be utilised.

For the year ended 30 April 2019

## 2. SUMMARY OF SIGNIFICANT ACCOUNTING POLICIES (CONTINUED)

## 2.15 Accounting for income taxes (Continued)

Deferred tax assets and liabilities are not recognised if the temporary difference arises from goodwill or from initial recognition (other than in a business combination) of assets and liabilities in a transaction that affects neither taxable nor accounting profit or loss.

Deferred tax liabilities are recognised for taxable temporary differences arising on investments in subsidiaries, except where the Group is able to control the reversal of the temporary differences and it is probable that the temporary differences will not reverse in the foreseeable future.

Deferred tax is calculated, without discounting, at tax rates that are expected to apply in the period the liability is settled or the asset realised, provided they are enacted or substantively enacted at the reporting date.

Changes in deferred tax assets or liabilities are recognised in profit or loss, or in other comprehensive income or directly in equity if they relate to items that are charged or credited to other comprehensive income or directly in equity.

When different tax rates apply to different levels of taxable profit, deferred tax assets and liabilities are measured using the average tax rates that are expected to apply to the taxable profit of the periods in which the temporary differences are expected to reverse.

The determination of the average tax rates requires an estimation of (1) when the existing temporary differences will reverse and (2) the amount of future taxable profit in those years. The estimate of future taxable profit includes:

- (a) profit or loss excluding reversals of temporary differences; and
- (b) reversals of existing temporary differences.

Current tax assets and current tax liabilities are presented in net if, and only if,

- (a) the Group has the legally enforceable right to set off the recognised amounts; and
- (b) intends either to settle on a net basis, or to realise the asset and settle the liability simultaneously.

The Group presents deferred tax assets and deferred tax liabilities in net if, and only if,

- (a) the entity has a legally enforceable right to set off current tax assets against current tax liabilities; and
- (b) the deferred tax assets and the deferred tax liabilities relate to income taxes levied by the same taxation authority on either:
  - (i) the same taxable entity; or
  - (ii) different taxable entities which intend either to settle current tax liabilities and assets on a net basis, or to realise the assets and settle the liabilities simultaneously, in each future period in which significant amounts of deferred tax liabilities or assets are expected to be settled or recovered.

For the year ended 30 April 2019

## 2. SUMMARY OF SIGNIFICANT ACCOUNTING POLICIES (CONTINUED)

## 2.16 Segment reporting

The Group identifies operating segments and prepares segment information based on the regular internal financial information reported to the chief operating decision maker for their decisions about resources allocation to the Group's business components for their review of the performance of those components.

## 2.17 Related parties

For the purposes of these consolidated financial statements, a party is considered to be related to the Group if:

- (a) the party is a person or a close member of that person's family and if that person:
  - (i) has control or joint control over of the Group;
  - (ii) has significant influence over the Group; or
  - (iii) is a member of the key management personnel of the Group or of a parent of the Group.
- (b) the party is an entity and if any of the following conditions applies:
  - (i) the entity and the Group are members of the same group;
  - (ii) one entity is an associate or joint venture of the other entity (or an associate or joint venture of a member of a group of which the other entity is a member);
  - (iii) the entity and the Group are joint ventures of the same third party;
  - (iv) one entity is a joint venture of a third entity and the other entity is an associate of the third entity;
  - (v) the entity is a post-employment benefit plan for the benefit of employees of either the Group or an entity related to the Group (if the Group is itself such a plan) and the sponsoring employers are also related to the Group;
  - (vi) the entity is controlled or jointly controlled by a person identified in (a);
  - (vii) a person identified in (a)(i) has significant influence over the entity or is a member of the key management personnel of the entity (or of a parent of the entity); or
  - (viii) the entity, or any member of a group of which it is a part, provides key management personnel services to the Group or to the parent of the Group.

Close members of the family of a person are those family members who may be expected to influence, or be influenced by, that person in their dealings with the entity.

For the year ended 30 April 2019

#### 3. ADOPTION OF NEW AND AMENDED HKFRSs

# 3.1 New and amended HKFRSs that are effective for annual periods beginning on or after 1 May 2018

In the current year, the Group has applied for the first time the following new and amended HKFRSs issued by the HKICPA, which are relevant to the Group's operations and effective for the Group's consolidated financial statements for the annual period beginning on 1 May 2018:

HKFRS 9 Financial Instruments

HKFRS 15 Revenue from Contracts with Customers and the related Amendments

Other than as noted below, the adoption of the new and amended HKFRSs had no material impact on how the results and financial position for the current and prior years have been prepared and presented.

#### HKFRS 9 "Financial Instruments"

HKFRS 9 replaces HKAS 39 "Financial Instruments: Recognition and Measurement". It makes major changes to the previous guidance on the classification and measurement of financial assets and introduces an "expected credit losses ("ECL") model" for the impairment of financial assets.

When adopting HKFRS 9, the Group has applied the standard retrospectively to items that existed at 1 May 2018 in accordance with the transition requirement and also applied transitional relief and opted not to restate prior periods. Differences arising from the adoption of HKFRS 9 in relation to classification, measurement, and impairment are recognised in retained profits.

The adoption of HKFRS 9 has impacted the following area:

HKFRS 9 replaces the "incurred loss" model in HKAS 39 with the ECL model. The ECL model requires an ongoing measurement of credit risk associated with a financial asset and therefore recognises ECL earlier than under the "incurred loss" accounting model in HKAS 39.

The Group applies the new ECL model to the following items:

- financial assets measured at amortised cost (including trade and other receivables, bank deposit with original maturity more than three months and cash and bank balances); and
- contract assets as defined in HKFRS 15.

For the year ended 30 April 2019

#### 3. ADOPTION OF NEW AND AMENDED HKFRSs (CONTINUED)

3.1 New and amended HKFRSs that are effective for annual periods beginning on or after 1 May 2018 (Continued)

#### HKFRS 9 "Financial Instruments" (Continued)

For trade receivables and contract assets arising from HKFRS 15, the Group applies a simplified approach of recognising lifetime ECL as these items do not have a significant financing component. For other financial assets, the Group applies a general approach of recognising ECL.

Upon the adoption of HKFRS 9, the Group did not recognise any ECL on the Group's trade and other receivables and contract assets. There were no uncollectible income in any construction project. During the year, 93% income related to public sector and 7% income related is private sector. None of these sector have any uncollectible issue .

There have been no changes to the classification or measurement of financial liabilities as a result of the application of HKFRS 9.

For trade and other receivables, bank balances and cash are changed from "loans and receivables" to "at amortised cost".

The details of new significant accounting policies are set out in note 2.4.

#### HKFRS 15 "Revenue from Contracts with Customers"

HKFRS 15 "Revenue from Contracts with Customers" and the related "Clarifications to HKFRS 15 Revenue from Contracts with Customers" (hereinafter referred to as "HKFRS 15") replace HKAS 18 "Revenue", HKAS 11 "Construction Contracts", and several revenue-related Interpretations.

The Group has elected to use the cumulative effect transition method, with the cumulative effect of initial application recognised as an adjustment to the opening balance of retained earnings at 1 May 2018. Therefore, comparative information has not been restated and continues to be reported under HKAS 11 and 18.

In accordance with the transition guidance under HKFRS 15, the Group has only been applied to contracts that are incomplete as at 1 May 2018.

Summary of nature and effect of the changes on previous accounting policies are set out below:

For the year ended 30 April 2019

#### 3. ADOPTION OF NEW AND AMENDED HKFRSs (CONTINUED)

3.1 New and amended HKFRSs that are effective for annual periods beginning on or after 1 May 2018 (Continued)

#### HKFRS 15 "Revenue from Contracts with Customers" (Continued)

Timing of revenue recognition

Under HKFRS 15, revenue is recognised when the customer obtains control of the promised good or service in the contract. This may be at a single point in time or over time. HKFRS 15 identifies the following three situations in which control of the promised good or service is regarded as being transferred over time:

- a. When the customer simultaneously receives and consumes the benefits provided by the entity's performance, as the entity performs;
- b. When the entity's performance creates or enhances an asset (for example work in progress) that the customer controls as the asset is created or enhanced; or
- c. When the entity's performance does not create an asset with an alternative use to the entity and the entity has an enforceable right to payment for performance completed to date.

If the contract terms and the entity's activities do not fall into any of these 3 situations, then under HKFRS 15 the entity recognises revenue for the sale of that good or service at a single point in time, being when control has passed. Transfer of risks and rewards of ownership is only one of the indicators that is considered in determining when the transfer of control occurs.

#### Timing of recognition of contract costs

Under HKFRS 15, if the costs incurred in fulfilling a contract with a customer are not within the scope of another standard, assets shall only be recognised if the costs incurred (i) relate directly to a contract or an anticipated contract that can be specifically identified; (ii) generate or enhance resources of the entity that will be used in satisfying performance obligations in the future; and (iii) are expected to be recovered. Costs that relate to satisfied performance obligations (or partially satisfied performance obligations) in the contracts and costs for which an entity cannot distinguish whether the costs relate to unsatisfied performance obligations or to satisfied performance obligations shall be expensed as incurred under HKFRS 15.

Previously, contract costs of the Group are recognised by reference to the stage of completion of the contract, which was measured by reference to the percentage of the estimated total revenue for the contracts entered into by the Group that have been performed to date. Under HKFRS 15, contract costs that related to satisfy performance obligations are expensed as incurred.

If the contract terms and the entity's activities do not fall into any of these 3 situations, then under HKFRS 15 the Group recognises revenue for the sale of that good or service at a single point in time, being when control has passed. Transfer of risks and rewards of ownership is only one of the indicators that is considered in determining when the transfer of control occurs.

For the year ended 30 April 2019

#### 3. ADOPTION OF NEW AND AMENDED HKFRSs (CONTINUED)

3.1 New and amended HKFRSs that are effective for annual periods beginning on or after 1 May 2018 (Continued)

#### HKFRS 15 "Revenue from Contracts with Customers" (Continued)

Presentation of contract assets and liabilities

Previously, contract balances relating to construction contracts in progress were presented in the consolidated statement of financial position under "amounts due from customers for contract work" or "amounts due to customers for contract work" respectively.

Under HKFRS 15, a receivable is recognised only if the Group has an unconditional right to consideration. If the Group recognises the related revenue (see note 2.13) before being unconditionally entitled to the consideration for the promised goods and services in the contract, then the entitlement to consideration is classified as a contract asset. Similarly, a contract liability, rather than a payable, is recognised when a customer pays consideration, or is contractually required to pay consideration and the amount is already due, before the Group recognises the related revenue.

At the date of initial application of HKFRS 15, unbilled revenue of HK\$6,295,000 arising from some of contracts are conditional and hence such balance was reclassified from amounts due from customers for contract work to contract assets.

Previously included in amounts due to customers for contract work were reclassified to contract liabilities.

The Group has elected to use the cumulative effect transition method and has recognised the cumulative effect of initial application as an adjustment to the opening balance of equity at 1 May 2018. Therefore, comparative information has not been restated and continues to be reported under HKASs 11 and 18. As allowed by HKFRS 15, the Group has applied the new requirements only to contracts that were not completed before 1 May 2018.

For the year ended 30 April 2019

#### 3. ADOPTION OF NEW AND AMENDED HKFRSs (CONTINUED)

# 3.1 New and amended HKFRSs that are effective for annual periods beginning on or after 1 May 2018 (Continued)

#### HKFRS 15 "Revenue from Contracts with Customers" (Continued)

Presentation of contract assets and liabilities (Continued)

The following adjustments were made to the amounts recognised in the consolidated statement of financial position at 1 May 2018. Line items that were not affected by the changes have not been included.

### Impact on the consolidated statement of financial position

	Carrying amounts under HKAS 11 at 30 April 2018 HK\$'000	Reclassification/ Remeasurement HK\$'000	Carrying amounts under HKFRS 15 at 1 May 2018 HK\$'000
Current assets Trade and other receivables Amounts due from customers for contract work Contract assets	71,856 6,295 –	(9,474) (6,295) 21,342	62,382 - 21,342
Current liabilities Amounts due to customers for contract work Contract liabilities	1,413	(1,413) 2,279	_ 2,279
Retained earnings Recognition of HKFRS 15	16,040	4,707	20,747

#### Impact on the consolidated statement of cash flows

Operating activities	As reported HK\$'000	Adjustments HK\$'000	Amounts without application of HKFRS 15 HK\$'000
Changes in amounts due from customers on construction contracts	_	(1,843)	(1,843)
Changes in contract assets	(1,843)	1,843	_
Changes in amounts due to customers on construction contracts	_	(210)	210
Changes in contract liabilities	210	210	_

#### Notes:

- (1) Without the application of HKFRS 15, changes in contract liabilities of HK\$210,000 which represents the changes in advances received from customers of HK\$210,000 would be presented as changes in amounts due to customers on construction contracts.
- (2) Without the application of HKFRS 15, changes in contract asset of HK\$1,843,000 which represents the changes in received from customers of HK\$1,843,000 would be presented as changes in amounts due from customers on construction contracts.

For the year ended 30 April 2019

#### 3. ADOPTION OF NEW AND AMENDED HKFRSs (CONTINUED)

#### 3.2 Issued but not yet effective HKFRSs

At the date of authorisation of these consolidated financial statements, certain new and amended HKFRSs have been published but are not yet effective, and have not been adopted early by the Group.

HKFRS 16 Leases<sup>1</sup>

HKFRS 17 Insurance Contracts<sup>3</sup>

Amendments to HKFRS 9

Amendments to HKAS 19

Amendments to HKAS 19

Amendments to HKAS 28

Amendments to HKFRS 10

Prepayment Features with Negative Compensation¹

Plan Amendment, Curtailment or Settlement¹

Long-term Interests in Associates and Joint Ventures¹

Sale or Contribution of Assets between an Investor and

and HKAS 28 its Associate or Joint Venture<sup>4</sup>

Amendments to HKAS 1 Definition of Material<sup>2</sup>

and HKAS 8

Amendments to HKFRS 3 Definition of a Business<sup>5</sup>

Amendments to HKFRSs Annual Improvements to HKFRSs 2015-2017 Cycle<sup>1</sup>

HK(IFRIC)-Int 23 Uncertainty over Income Tax Treatments<sup>1</sup>

- <sup>1</sup> Effective for annual periods beginning on or after 1 January 2019
- Effective for annual periods beginning on or after 1 January 2020
- Effective for annual periods beginning on or after 1 January 2021
- Effective date not yet determined
- <sup>5</sup> Effective for business combinations and asset acquisitions for which the acquisition date is on or after the beginning of the first annual period beginning on or after 1 January 2020

The directors anticipate that all of the pronouncements will be adopted in the Group's accounting policy for the first period beginning on or after the effective date of the pronouncement. Information on new and amended HKFRSs that are expected to have impact on the Group's accounting policies is provided below. Other new and amended HKFRSs are not expected to have a material impact on the Group's consolidated financial statements.

#### HKFRS 16 "Leases"

HKFRS 16 "Leases" replaced HKAS 17 and three related Interpretations.

As disclosed in note 2.10, currently the Group classifies leases into finance leases and operating leases and accounts for the lease arrangements differently, depending on the classification of the lease. The Group enters into some leases as the lessee.

For the year ended 30 April 2019

#### 3. ADOPTION OF NEW AND AMENDED HKFRSs (CONTINUED)

#### 3.2 Issued but not yet effective HKFRSs (Continued)

#### HKFRS 16 "Leases" (Continued)

Once HKFRS 16 is adopted, lessees will no longer distinguish between finance leases and operating leases. Instead, subject to practical expedients, lessees will account for all leases in a similar way to current finance lease accounting, i.e. at the commencement date of the lease, the lessee will recognise a "lease liability" and a corresponding "right-of-use" asset. After initial recognition of this asset and liability, the lessee would recognise interest expense accrued on the outstanding balance of the lease liability, and the depreciation of the right-of-use asset, instead of the current policy of recognising rental expenses incurred under operating leases on a systematic basis over the lease term. As a practical expedient, the lessee can elect not to apply this accounting model to short-term leases (i.e. where the lease term is 12 months or less) and to leases of low-value assets, in which case the rental expenses would continue to be recognised on a systematic basis over the lease term.

HKFRS 16 will primarily affect the Group's accounting as a lessee of premises which are currently classified as operating leases. The application of the new accounting model is expected to lead to an increase in both assets and liabilities and to impact on the timing of the expense recognition in the consolidated statement of profit or loss over the period of the lease.

HKFRS 16 is effective for annual periods beginning on or after 1 January 2019. As allowed by HKFRS 16, the Group plans to use the practical expedient to grandfather the previous assessment of which existing arrangements are, or contain, leases. The Group will therefore apply the new definition of a lease in HKFRS 16 only to contracts that are entered into on or after the date of initial application.

The Group plans to elect to use the modified retrospective approach for the adoption of HKFRS 16 on 1 May 2019 and will recognise the cumulative effect of initial application as an adjustment to the opening balance of equity at 1 May 2019. Comparative information will not be restated. In addition, the Group plans to elect the practical expedient for not applying the new accounting model to short-term leases and leases of low-value assets and not to perform a full review of existing leases and apply HKFRS 16 only to new contracts. Furthermore, the Group plans to use the practical expedient to account for leases for which the lease term ends within 12 months from the date of initial application as short-term lease.

As disclosed in note 24, as at 30 April 2019, the Group's future minimum lease payments under non-cancellable operating leases amount to HK\$6,932,000 for premises, the majority of which is payable within 5 years after the reporting date.

Upon the initial application of HKFRS 16, the Group plans to measure the rights-of-use assets as if HKFRS 16 had always been applied by using the incremental borrowing rate at initial application date and the opening balances of lease liabilities and the corresponding right-of-use assets will be adjusted as at 1 May 2019.

Other than the recognition of lease liabilities and right-of-use assets, the Group expects that the transition adjustments to be made upon the initial adoption of HKFRS 16 will not be material. However, the expected changes in accounting policies as described above could have a material impact on the Group's consolidated financial statements from 2019 onwards.

For the year ended 30 April 2019

#### 4. CRITICAL ACCOUNTING ESTIMATES AND JUDGEMENTS

The Group makes estimates and assumptions concerning the future. The resulting accounting estimates will, by definition, seldom equal the related actual results. The estimates and assumptions that have a significant risk of causing a material adjustment to the carrying amounts of assets and liabilities within the next financial year are discussed below:

#### (a) Construction contract

As explained in note 2.13, the Group recognises construction revenue under construction contracts by reference to the progress towards complete satisfaction of the performance obligation at the reporting date. This is measured based on the costs incurred up to the reporting date and budgeted costs which depict the Group's performance towards satisfying the performance obligation. Significant estimates and judgments are required in determining the accuracy of the budgets and the extent of the costs incurred. In making the above estimation, the Group conducts periodic review on the budgets and make reference to past experience and work of contractors and surveyors.

# (b) Estimation of impairment of trade receivables, contract assets and other financial assets within the scope of ECL upon application of HKFRS 9

Since the initial adoption of HKFRS 9, the Group makes allowances on items subjects to ECL (including trade receivables and contract assets) based on assumptions about risk of default and expected loss rates. The Group uses judgment in making these assumptions and selecting the inputs to the impairment calculation, based on the Group's past history, existing market conditions as well as forward looking estimates at the end of each reporting period as set out in note 2.5. The carrying amounts of trade and other receivables and contract assets at the reporting date is set out in notes 15 and 16 to the consolidated financial statements.

Before the adoption of HKFRS 9, the Group's management determines the loss allowance of trade and other receivables based on an assessment of the recoverability of the receivables. This assessment is based on the credit history of the customers and other debtors and the current market condition, and requires the use of judgments and estimates. It could change as a result of change in the financial position of customers and other debtors. Management reassesses the provision at each reporting date.

When the actual future cash flows are different from expected, such difference will impact the carrying amount of trade receivables and other items within the scope of ECL upon application of HKFRS 9/other financial instruments before application of HKFRS 9 and credit losses in the periods in which such estimate has been changed.

For the year ended 30 April 2019

#### 5. REVENUE

The Group's principle activities are disclosed in note 1.1 to the consolidated financial statements. Revenue represents the consideration received and receivable from these activities.

The Group's revenue recognised during the year is as follows:

	2019 HK\$'000	2018 HK\$'000
Types of service Contracting revenue	158,401	137,802
	158,401	137,802

	2019 HK\$'000
Timing of recognition revenue Over time	158,401

#### Remaining performance obligations

The following table includes revenue expected to be recognised in the future related to performance obligations that are unsatisfied (or partially unsatisfied) at 30 April 2019:

	2019 HK\$'000
Remaining performance obligations expected to be satisfied	336,316

#### **Segment information**

The Group has determined the operating segments based on the information reported to the chief operating decision maker. During the year, the chief operating decision maker regards the Group's business of performing slope work and foundation work in Hong Kong as a single operating segment and assesses the operating performance and allocates the resources of the Group as a whole. Accordingly, no segment information is presented.

#### Geographical information

No separate analysis of segment information by geographical segment is presented as the Group's revenue and non-current assets are principally attributable to a single geographical region, which is Hong Kong.

For the year ended 30 April 2019

#### 5. REVENUE (CONTINUED)

#### **Segment information (Continued)**

#### Information about major customers

Revenue from each of the major customers, which amounted to 10% or more of the Group's total revenue, is set out below:

	2019 HK\$'000	2018 HK\$'000
Customer A	_	67,111
Customer B	_	39,135
Customer C	80,154	N/A
Customer D	45,392	_

N/A: Revenue from the customer during the year did not exceed 10% of the Group's revenue.

Except disclosed above, no other customers contributed 10% or more to the Group's revenue for both years.

#### 6. OTHER INCOME

	2019 HK\$'000	2018 HK\$'000
	_	
Gain on disposal of property, plant and equipment	2	63
Bank interest income	103	90
Rental income from lease of machinery	1,085	492
Sundry income	603	367
Exchange gain	1,396	
	3,189	1,012

#### 7. FINANCE COSTS

	2019 HK\$'000	2018 HK\$'000
Interest on finance leases	12	12

For the year ended 30 April 2019

### 8. LOSS BEFORE INCOME TAX

Loss before income tax is arrived at after charging/(crediting):

		2019 HK\$'000	2018 HK\$'000
(a)	Staff costs (including directors' emoluments (note 12(a))		
	Salaries, wages and other benefits	5,776	4,444
	Contributions to defined contribution retirement plans	160	130
	Staff costs (including directors' emoluments) (note (i))	5,936	4,574
(b)	Other items Depreciation, included in:		
	— Direct costs	_	48
	— Administrative expenses:		
	<ul> <li>Assets held under finance leases</li> </ul>	23	22
	— Owned assets	636	149
		659	219
	Operating lease charges:		
	— Land and buildings	7,790	2,680
	Subcontracting charges (included in direct costs)	151,669	134,057
	Auditor's remuneration	628	662
	— Audit service	510	500
	— Non-audit service	118	162
	Gain on disposal of property, plant and equipment	(2)	(63)

Note: (i) Staff costs (including directors' emoluments)

	2019 HK\$'000	2018 HK\$'000
Direct costs Administrative expenses	1,329 4,607	1,431 3,143
	5,936	4,574

For the year ended 30 April 2019

#### 9. INCOME TAX EXPENSE

	2019 HK\$'000	2018 HK\$'000
Duantician for Llong Vong Dualita Tay		
Provision for Hong Kong Profits Tax	620	160
Current year	630	160
Over provision in respect of prior years	_	(20)
	630	140

#### Notes:

- (i) Pursuant to the rules and regulations of the Cayman Islands, the Group is not subject to any income tax in the Cayman Islands.
- (ii) On 21 March 2018, the Hong Kong Legislative Council passed The Inland Revenue (Amendment) (No. 7) Bill 2017 (the "Bill") which introduces the two-tiered profits tax rate regime. The Bill was signed into law on 28 March 2018 and was gazetted on the following day.

Under the two-tiered profits tax rate regime, the first HK\$2 million of profits of a qualifying group entity will be taxed at 8.25%, and profits above HK\$2 million will be taxed at 16.5%.

For the year ended 30 April 2019, Hong Kong Profits Tax of the qualified entity of the Group is calculated in accordance with the two-tiered profits tax rates regime. The profits of other group entities in Hong Kong not qualifying for the two-tiered profits tax rates regime will continue to be taxed at the flat rate of 16.5%.

For the year ended 30 April 2018, Hong Kong Profits Tax was calculated at a flat rate of 16.5% of the estimated assessable profits.

The directors of the Company are in the view that the impact of the two-tiered profits tax rates regime on the Group's current and deferred tax position is not material.

(iii) No provision for the PRC Corporate Income Tax has been made as the subsidiaries of the Group located in PRC did not generated any Taxable income for the year ended 30 April 2019 (2018: Nil).



For the year ended 30 April 2019

#### 9. INCOME TAX EXPENSE (CONTINUED)

The income tax expense for the year can be reconciled to the loss before income tax per the consolidated statement of profit or loss and other comprehensive income as follows:

	2019 HK\$'000	2018 HK\$'000
Loss before income tax	(12,896)	(10,658)
Notional tax on loss before income tax, calculated at the rates applicable to profit in the tax jurisdictions concerned Tax effect of expense not deductible for tax purpose Tax effect of income not taxable Temporary differences not recognised Over provision in prior years Other	(2,004) 2,719 17 (68) - (34)	(1,768) 1,905 (15) 30 (20) 8
Income tax expense for the year	630	140

At 30 April 2019, no deferred taxation has been provided as there are no significant unrecognised temporary differences (2018: Nil).

#### 10. DIVIDENDS

No dividend was paid or proposed during the years ended 30 April 2019 and 2018, nor has any dividend been proposed since the end of the reporting period.

#### 11. LOSS PER SHARE

The calculation of basic loss per share attributable to equity holders of the Company is based on the followings:

	2019 HK\$'000	2018 HK\$'000
Loss Loss for the year attributable to equity holders of the Company for the purposes of basic loss per share	(13,526)	(10,798)
the company for the purposes of basic 1033 per share	2019	2018
	′000	′000
Number of shares Weighted average number of ordinary shares for the purpose of		
basic loss per share	1,440,000	1,440,000

There were no dilutive potential ordinary shares during both years and therefore, diluted loss per share is the same as the basic loss per share.

For the year ended 30 April 2019

#### 12. DIRECTORS' AND CHIEF EXECUTIVE'S EMOLUMENTS

#### (a) Directors' and chief executive's emoluments

Emoluments of directors and chief executive disclosed pursuant to the GEM Listing Rules, section 383(1) of the Hong Kong Companies Ordinance and Part 2 of the Companies (Disclosure of Information about Benefits of Directors) Regulation, is as follow:

	Fee HK\$'000	Salaries, allowances and benefits in kind HK\$'000	Retirement scheme contributions HK\$'000	Total HK\$′000
2019				
Executive directors:				
Mr. Zhou (note a)	_	1,200	18	1,218
Ms. Meng Ying (note b)	-	540	18	558
Independent Non-executive directors:				
Mr. Zheng Xuchen (note f)	180	_	_	180
Mr. Wong Man Hin, Raymond (note f)	180	_	_	180
Mr. Tang Yiu Wing (note h)	180	_		180
	540	1,740	36	2,316



For the year ended 30 April 2019

#### 12. DIRECTORS' AND CHIEF EXECUTIVE'S EMOLUMENTS (CONTINUED)

#### (a) Directors' and chief executive's emoluments (Continued)

		Salaries, allowances and benefits	Retirement scheme	
	Fee	in kind	contributions	Total
	HK\$'000	HK\$'000	HK\$'000	HK\$'000
2018				
Executive directors:				
Mr. Zhou (note a)	_	919	14	933
Ms. Meng Ying (note b)	_	198	8	206
Mr. Yu Shek Man Ringo (note c)	84	_	4	88
Ms. Wong So Wah (note d)	56	_	3	59
Non-executive director:				
Mr. Cheung Kin Keung Martin (note e)	38	-	-	38
Independent Non-executive directors:				
Mr. Zheng Xuchen (note f)	138	_	_	138
Mr. Wong Man Hin, Raymond (note f)	138	_	_	138
Mr. Tang Yiu Wing (note f)	138	_	_	138
Mr. Law Yiu Sing (note g)	38	_	_	38
Mr. Wong Kwok Chuen (note g)	38	_	_	38
Mr. Wong Law Fai (note g)	38	_		38
	706	1,117	29	1,852

#### Notes:

- (a) Mr. Zhou was appointed as an executive director, the chairman of the Board and the chief executive officer of the Company on 26 July 2017.
- (b) Ms. Meng Ying was appointed as an executive director of the Company on 26 July 2017.
- (c) Mr. Yu Shek Man Ringo resigned as an executive director, the chairman of the Board and the chief executive officer of the Company on 26 July 2017.
- (d) Ms. Wong So Wah resigned as an executive director of the Company on 26 July 2017.
- (e) Mr. Cheung Kin Keung Martin resigned as a non-executive director of the Company on 26 July 2017.
- (f) Mr. Zheng Xuchen and Mr. Wong Man Hin, Raymond were appointed as an independent non-executive director of the Company on 26 July 2017.
- (g) Mr. Law Yiu Sing, Mr. Wong Kwok Chuen and Mr. Wong Law Fai resigned as an independent non-executive director of the Company on 26 July 2017.
- (h) Mr. Tang Yiu Wing resigned as an independent non-executive director of the Company on 1 June 2019.

For the year ended 30 April 2019

#### 12. DIRECTORS' AND CHIEF EXECUTIVE'S EMOLUMENTS (CONTINUED)

#### (b) Five highest paid individuals

For the year ended 30 April 2019, a director of the Company is among the five highest paid individuals (2018: one). The aggregate of the emoluments in respect of the remaining four (2018: four) highest paid individuals are as follows:

	2019 HK\$'000	2018 HK\$'000
Salaries, fee and allowances Discretionary bonuses Retirement scheme contributions	3,475 264 90	1,547 87 50
	3,829	1,684

The emoluments fell within the following bands:

	Number of individuals		
	2019	2018	
Emolument bands			
Nil-HK\$1,000,000	4	4	

No directors or the five highest paid individuals received any emoluments from the Group as an inducement to join or upon joining the Group or as compensation for loss of office during the year ended 30 April 2019 (2018: Nil).

There were no arrangements under which a director waived or agreed or waive any remuneration during the year (2018: Nil).

The emoluments paid or payable to members of senior management (excluding the directors) were within the following bands:

	Number of employees		
	2019	2018	
Nil-HK\$1,000,000	5	5	

The emoluments of 4 (2018: 4) members of senior management are included in five highest paid individuals for the year ended 30 April 2019 as set out in Note 12 above.

For the year ended 30 April 2019

## 13. PROPERTY, PLANT AND EQUIPMENT

	Plant and machinery HK\$'000	Motor vehicles HK\$'000	Furniture and fixtures HK\$'000	Leasehold improvements HK\$'000	<b>Total</b> HK\$'000
Cost	,				_
At 1 May 2017	2,463	1,243	666	_	4,372
Additions		-	80	1,360	1,440
Disposals		(383)	_		(383)
At 30 April 2018	2,463	860	746	1,360	5,429
As at 1 May 2018	2,463	860	746	1,360	5,429
Additions	2,403	953	9	1,300	962
Disposals	-	(179)			(179)
At 30 April 2019	2,463	1,634	755	1,360	6,212
According to the control of the cont					
Accumulated depreciation At 1 May 2017	(2,463)	(1,018)	(529)		(4,010)
Depreciation written back	(2,403)	(1,010)	(323)	_	(4,010)
upon disposals	_	306	_	_	306
Charge for the year		(80)	(54)	(85)	(219)
At 30 April 2018	(2,463)	(792)	(583)	(85)	(3,923)
As at 1 May 2018	(2,463)	(792)	(583)	(85)	(3,923)
Depreciation written back	(2,403)	(732)	(303)	(03)	(3,723)
upon disposals	_	179	_	_	179
Charge for the year	-	(253)	(66)	(340)	(659)
At 30 April 2019	(2,463)	(866)	(649)	(425)	(4,403)
Carrying amounts At 30 April 2019	-	768	106	935	1,809
At 30 April 2018	_	68	163	1,275	1,506

As at 30 April 2019, furniture and fixtures with net book value of HK\$29,000 (2018: HK\$52,000) was held under finance leases (note 21).

For the year ended 30 April 2019

### 14. INTERESTS IN SUBSIDIARIES

Particulars of the principal subsidiaries at 30 April 2019 and 2018 are as follows:

Company name	Place of share capital/ attributable incorporation Registered capital to the Group		of share capital/ attributable poration Registered capital to the Group		Principal activities
			2017	2010	
<b>Directly held</b> True Sincere Group Limited	British Virgin Island ("BVI")	US\$1 of 1 ordinary share	100%	100%	Investment holdings
Wealth Connect Global Limited	BVI	US\$1 of 1 ordinary share	100%	100%	Investment holdings
Liangzhu Global Limited	BVI	US\$1 of 1 ordinary share	100%	-	Investment holdings
浙江中紓貿易有限公司**	People's Republic of China ("PRC")	Renminbi ("RMB") 300,000,000	100%	-	Dormant
Indirectly held Strong Move Global Limited	BVI	US\$1 of 1 ordinary share	100%	100%	Investment holdings
Magic City Developments Limited	BVI	US\$1 of 1 ordinary share	100%	100%	Investment holdings
Fraser Construction Company Limited	Hong Kong	HK\$18,000,000 of 180,000 ordinary shares	100%	100%	Undertaking slope works, foundation works and other general building works in Hong Kong
Tubo Technology Construction Company Limited	Hong Kong	HK\$1,000 of 1,000 ordinary shares	100%	100%	Provision of consultancy services in relation to the management of projects involving slop works, foundation works and/or other general building works in Hong Kong
Wealth Connect Hong Kong Limited	Hong Kong	HK\$100 of 100 ordinary shares	100%	100%	Investment holdings
浙江富連資產管理有限公司。	PRC	RMB20,000,000	100%	100%	Investment holdings
Liangzhu Hong Kong Limited	Hong Kong	HK\$100 of 100 ordinary shares	100%		Dormant
杭州公浩建設有限公司**	PRC	RMB13,040,000	92%	1	Dormant

<sup>\*</sup> Companies incorporated during the year.

<sup>\*</sup> The entity was established in the PRC and is wholly-owned foreign enterprise.

For the year ended 30 April 2019

#### 15. TRADE AND OTHER RECEIVABLES

	2019 HK\$'000	2018 HK\$'000
Trade receivables Retention receivables Other receivables and prepayments Utility and other deposits	15,360 - 43,485 19,419	13,992 9,474 858 47,532
	78,264	71,856

#### Trade receivables

The Group usually provide customers with a credit term of 21–60 days (2018: 21–60 days). For the settlement of trade receivables from provision of construction services, the Group usually reaches an agreement on the term of each payment with the customer by taking into account of factors such as, among other things, the credit history of the customer, its liquidity position and the Group's working capital needs, which varies on a case-by-case basis that requires the judgment and experience of the management.

Based on the invoice dates (or date of revenue recognition, if earlier), the ageing analysis of the trade receivables, net of provision for impairment, was as follows:

	2019 HK\$'000	2018 HK\$'000
0–30 days 31–60 days 61–90 days Over 90 days	15,360 - - -	13,990 - 2 -
	15,360	13,992

At each reporting date, the Group reviewed trade receivables for evidence of impairment on both an individual and collective basis. Based on this assessment, no provision for impairment has been recognised at 30 April 2019 and 2018.

For the year ended 30 April 2019

#### 15. TRADE AND OTHER RECEIVABLES (CONTINUED)

#### Other receivables and prepayments

Other receivables and prepayments mainly represent the material costs prepaid to suppliers for the project of underground parking garage (the "Underground Parking Garage Project") during the year.

#### Utility and other deposits

Utility and other deposits mainly represent the first batch deposit paid for the Underground Parking Garage Project under the cooperation agreement.

In respect of prepayment and other deposit

Subsequent to the year ended 30 April 2019, the Group entered into termination agreements with the relevant independent parties to terminate the prepayment of purchasing materials and the deposit paid for the Underground Parking Garage Project. As a result, amounting to HK\$57,604,000 of other receivables and prepayments and other deposit in respect of the Underground Parking Garage Project will be refunded totally in accordance with the termination agreements, in which the total amounts of HK\$29,274,000 have been refunded to the Group up to the latest practicable date.

#### **Retention receivables**

Upon the adoption of HKFRS 15, as at 1 May 2018, retention receivable are included in contract assets and disclosed in Note 16.

#### 16. CONTRACT ASSETS/CONTRACT LIABILITIES

#### **Contract assets**

	DX.		
	30 April	1 May	30 April
	2019	2018*	2018
	HK\$'000	HK\$'000	HK\$'000
Unbilled revenue	10,308	11,868	
Retention receivables	12,878	9,474	
	23,186	21,342	-

<sup>\*</sup> The amounts in this column represent the adjustments upon the application of HKFRS 15.

For the year ended 30 April 2019

#### 16. CONTRACT ASSETS/CONTRACT LIABILITIES (CONTINUED)

#### Contract assets (continued)

Note:

Unbilled revenue represents the Group's right to receive consideration for work completed and not yet billed because the rights are conditional upon the satisfaction by the customers on the construction work completed by the Group and the work is pending for the certification by the customers. The contract assets are transferred to the trade receivables when the rights become unconditional, which is typically at the time the Group obtains the certification of the completed construction work from the customers.

Retention receivables included in contract assets represents the Group's right to consideration for work performed and not yet billed because the rights are conditional on the satisfaction of the service quality by the customers over a certain period as stipulated in the contracts. The contract assets are transferred to the trade receivables when the rights become unconditional, which is typically at the expiry date of the period for the provision of assurance by the Group on the service quality of the construction work performed by the Group.

The Group has initially applied HKFRS 9 and HKFRS 15 using the cumulative effect transition method and adjusted the opening balances as at 1 May 2018.

Upon the adoption of HKFRS 15, amounts previously included as "Retention receivables" under "Trade and other receivables" and "Amounts due from customers on construction contracts" were reclassified to contract assets.

The contract assets are transferred to trade receivables when the rights become unconditional. The amount of contract assets expected to be recovered/settled over one year is HK\$12,878,000, all of the remaining balances were expected to be recovered/settled within one year.

#### **Contract liabilities**

	30 April	1 May	30 April
	2019	2018*	2018
	HK\$'000	HK\$'000	HK\$'000
Contract liabilities arising from construction contracts from billings in advance of performance	2,490	2,279	_

<sup>\*</sup> The amounts in this column represent the adjustments upon the application of HKFRS 15.

#### Note:

The Group has initially applied HKFRS 15 using the cumulative effect transition method and adjusted the opening balances as at 1 May 2018.

Upon the adoption of HKFRS 15, amounts previously included as "Amounts due to customers on construction contracts" were reclassified to contract liabilities.

All of the contract liabilities is expected to be recovered/settled within one year.

#### Movements in contract liabilities

	2019 HK\$'000
Balance at 1 May	2,279
Decrease in contract liabilities as a result of recognising revenue during the year	
that was included in the contract liabilities at the beginning of the year	(2,279)
Increase in contract liabilities as a result of billing in advance of construction activities	2,490
Balance at 30 April	2,490

For the year ended 30 April 2019

### 17. AMOUNTS DUE FROM/(TO) CUSTOMERS ON CONSTRUCTION CONTRACTS

	2019 HK\$'000	2018 HK\$'000
Contract costs incurred plus recognised profits less recognised losses	-	315,392
Less: progress billings	-	(310,510)
Contract work-in-progress	_	4,882
Analysed for reporting purposes as:		
Amounts due from customers on construction contracts	-	6,295
Amounts due to customers on construction contracts	_	(1,413)
	_	4,882

The gross amounts due from/(to) customers on construction contracts are expected to be recovered/ settled within one year.

At 30 April 2018, retentions held by customers for construction contracts in progress amounted to HK\$9,474,000.

Upon adoption of HKFRS 15 at 1 May 2018, amounts due from/(to) customers on construction contracts were reclassified under contract assets/liabilities.



For the year ended 30 April 2019

#### 18. CASH AND BANK BALANCES

	2019 HK\$'000	2018 HK\$′000
Cash at banks Less: Non-pledged bank deposit with original maturity more than three months (note (b))	33,682	39,115 (20,000)
Cash and bank balances per the consolidated statement of cash flows	33,682	19,115

#### Notes:

- (a) Cash at banks earns interest at floating rates based on daily bank deposit rates.
- (b) At 30 April 2018, deposit with bank earns 0.8% interest per annum and have a maturity more than three months.
- (c) Bank balances and cash of HK\$8,000 (2018: HK\$12,000) denominated in RMB are placed with banks in the PRC. RMB is not a freely convertible currency. Under the PRC's Foreign Exchange Control Regulations and Administration of Settlement and Sales and Payment of Foreign Exchange Regulations, the Group is permitted to exchange RMB for foreign currencies through banks that are authorised to conduct foreign exchange business.

For the year ended 30 April 2019

#### 19. TRADE AND OTHER PAYABLES

	2019 HK\$'000	2018 HK\$'000
Trade payables (note (a)) Retention payables (note (b)) Accruals and other payables (note (c))	11,644 12,960 46,186	10,815 9,113 22,992
	70,790	42,920

#### Notes:

(a) Payment terms granted by suppliers are 42–60 days (2018: 42–60 days) from the invoice date of the relevant purchases.

The ageing analysis of trade payables based on the invoice date is as follows:

	2019 HK\$'000	2018 HK\$'000
0–30 days 31–60 days 61–90 days Over 90 days	11,602 - - 42	10,773 - - 42
	11,644	10,815

<sup>(</sup>b) Retention payables are interest-free and settled in accordance with the terms of the respective contracts.

#### 20. AMOUNT DUE TO A DIRECTOR

The amount due to a director was unsecured, non-interest bearing and repayable on demand.

<sup>(</sup>c) Accruals and other payables included the amount due to a director of a subsidiary of HK\$40,000,000 (2018: HK\$20,000,000). The balance outstanding was unsecured, non-interest bearing and repayable on demand.

For the year ended 30 April 2019

#### 21. FINANCE LEASES LIABILITIES

As at 30 April 2019, the Group had obligations under finance leases repayable as follows:

	Total minimum		Present value of	
	lease pa	yments	minimum lease payments	
	2019	2018	2019	2018
<u> </u>	HK\$'000	HK\$'000	HK\$'000	HK\$'000
Within one year	34	34	23	23
In the second to fifth years inclusive	7	41	4	27
	41	75	27	50
Future finance charges	(14)	(25)		
Present value of finance				
lease liabilities	27	50		

Finance leases liabilities are effectively secured by the underlying assets as the rights to the leased assets would be reverted to the lessor in the event of default by repayment by the Group.

The Group has entered into finance leases for items of furniture and fixtures. The lease period is for 5 years. The Group has the option to purchase the leased assets which is expected to be sufficiently lower than the fair value of the leased assets at the end of the lease. None of the leases include contingent rentals.

For the year ended 30 April 2019

#### 22. CAPITAL AND RESERVES

Movements of the authorised and issued share capital of the Company for the year ended 30 April 2019 are as follows:

#### (a) Share capital

	2019 HK\$'000	2018 HK\$'000
Authorised: 2,000,000,000 ordinary shares at HK\$0.01 each	20,000	20,000
Issued and fully paid: 1,440,000,000 ordinary shares at HK\$0.01 each	14,400	14,400

#### (b) Reserves

The reconciliation between the opening and closing balances of each component of the Group's equity is set out in the consolidated statement of changes in equity.

#### (c) Capital management

The Group's capital management objectives are to ensure the Group's ability to continue as a going concern and to provide an adequate return to shareholders by pricing goods and services commensurately with the level of risk.

The Group actively and regularly reviews its capital structure and makes adjustments in light of changes in economic conditions. The Group monitors its capital structure on the basis of the gearing ratio. For this purpose total debt is defined as current and non-current obligation under finance leases and amount due to a director as shown in the consolidated statement of financial position. The management reviews the capital structure by considering the cost of capital and the risks associated with each class of capital. In view of this, the Group may adjust the amount of dividends paid to shareholders, issue new shares, return capital to shareholders, raise new debt financing or sell assets to reduce debt.

For the year ended 30 April 2019

### 22. CAPITAL AND RESERVES (CONTINUED)

### (c) Capital management (Continued)

The gearing ratio at the end of reporting period is as follows:

	2019 HK\$'000	2018 HK\$'000
Total debts:		
Finance leases liabilities	27	50
Amount due to a director	1,202	2,261
	1,229	2,311
Total equity	63,052	72,898
Gearing ratio	1.9%	3.2%

For the year ended 30 April 2019

#### 23. STATEMENT OF FINANCIAL POSITION OF THE COMPANY

	2019	2018
	HK\$'000	HK\$'000
ASSETS AND LIABILITIES		
Non-current asset		
Investments in subsidiaries	_	
Current assets		
Other receivables	102	45,127
Amounts due from subsidiaries	77,774	10,000
Cash and bank balances	12	5,183
	77,888	60,310
Current liabilities		
Other payables	3,801	1,487
Amounts due to subsidiaries	22,203	2,204
Amount due to a director	1,085	430
	27,089	4,121
Net current assets	50,799	56,189
		*****
Net assets	50,799	56,189
CARLEA AND DECEDIFE		
CAPITAL AND RESERVES Share capital	14.400	14.400
Share capital Reserves	14,400 36,399	14,400 41,789
IVESEL ACS	30,399	41,709
Total equity	50,799	56,189

Signed on behalf of the board of directors on 25 July 2019:

Mr. Zhou Ying Director Ms. Meng Ying

Director

For the year ended 30 April 2019

#### 23. STATEMENT OF FINANCIAL POSITION OF THE COMPANY (CONTINUED)

Note: The movement of the Company's reserves are as follows:

	Share premium HK\$'000	Retained earnings HK\$'000	<b>Total</b> HK\$'000
Balance at 1 May 2017	24,457	25,817	50,274
Loss and total comprehensive expense for the year		(8,485)	(8,485)
Balance at 30 April 2018 and 1 May 2018	24,457	17,332	41,789
Loss and total comprehensive expense for the year	–	(5,390)	(5,390)
Balance at 30 April 2019	24,457	11,942	36,399

#### 24. OPERATING LEASE COMMITMENTS

#### As lessee

At the reporting date, the Group had future aggregate minimum lease payment under non-cancellable operating leases in respect of premises are as follows:

	2019 HK\$'000	2018 HK\$'000
Within one year In the second to fifth years	4,972 1,960	4,860 6,664
	6,932	11,524

The Group leases a property under operating leases. The lease run for an initial period of three years, with an option to renew the lease and renegotiate the terms at the expiry date or at dates as mutually agreed between the Group and respective landlords/lessors. None of the lease includes contingent rentals.

For the year ended 30 April 2019

#### 25. RELATED PARTY TRANSACTIONS

#### (a) The following parties are identified as related parties of the Group:

Name	Relationship with the Group
Mr. Yu Shek Man Ringo ("Mr. Yu")	One of the directors of the subsidiary of the Company
Mars Glare Limited ("Mars Glare")	A related company with interests owned by Mr. Yu Shek Man Ringo, one of the directors of the subsidiary of the Company
Ms. Meng Ying ("Ms. Meng")	One of the directors of the Company
浙江聯合中小企業控股集團 有限公司	A related company with interests owned by Ms. Meng Ying, one of the directors of the Company

#### (b) Key management personnel remuneration

The emoluments of the directors and senior management of the Company, who represent the key management personnel are as follows:

	2019 HK\$'000	2018 HK\$'000
Salaries, fee and allowances Discretionary bonuses Retirement benefit scheme contributions	3,667 219 100	2,695 87 81
	3,986	2,863

#### (c) Transactions with related parties

Save as disclosed elsewhere in the consolidated financial statements, the Group entered into the following transactions with its related parties:

Name of related party	Nature	2019 HK\$'000	2018 HK\$'000
Mars Glare 浙江聯合中小企業控股集團	Rent paid thereto (note (i)) Rent paid thereto (note (ii))	272	328
有限公司	Nent para increto (note (ii))	2,064	

#### Notes:

- (i) An office with car parking space was leased from Mars Glare during the year ended 30 April 2019 and 2018 on terms mutually agreed between both parties.
- (ii) An office was leased from 浙江聯合中小企業控股集團有限公司 during the year ended 30 April 2019 on terms mutually agreed between both parties.

For the year ended 30 April 2019

#### 26. CONTINGENT LIABILITIES

At 30 April 2019 and 2018, the Group has been involved in a number of claims, litigations and potential claims against the Group regarding the employees' compensation and common law personal injury. The directors are of the opinion that the claims and litigations are not expected to have a material impact on the consolidated financial statements, and the outcome for potential claims is uncertain. Accordingly, no provision has been made to the consolidated financial statements.

#### 27. RECONCILIATION OF LIABILITIES ARISING FROM FINANCING ACTIVITIES

The changes in the Group's liabilities arising from financing activities can be classified as follows:

	Amount due to a director HK\$'000	Finance leases liabilities HK\$'000	<b>Total</b> HK\$'000
At 1 May 2017	_	73	73
Cash-flows:			
Advance/(repayment)	2,261	(23)	2,238
At 30 April 2018 and 1 May 2018	2,261	50	2,311
Cash-flows:			
Repayment	(1,059)	(23)	(1,082)
At 30 April 2019	1,202	27	1,229

#### 28. FINANCIAL RISK MANAGEMENT AND FAIR VALUE MEASUREMENT

The Group is exposed to financial risks through its use of financial instruments in its ordinary course of operations. The financial risks include interest rate risk, credit risk and liquidity risk. The Group's overall risk management strategy seeks to minimise potential adverse effects on the Group's financial performance. Risk management is carried out by the senior management of the Group and approved by the Board of Directors.

The Group's exposure to these risks and the financial risk management policies and practices used by the Group to manage these risks are described below.

For the year ended 30 April 2019

#### 28. FINANCIAL RISK MANAGEMENT AND FAIR VALUE MEASUREMENT (CONTINUED)

#### 28.1 Categories of financial assets and liabilities

The carrying amounts presented in the consolidated statements of financial position relate to the following categories of financial assets and liabilities:

	2019 HK\$'000	2018 HK\$'000
Financial assets		
At amortised cost		
(2018: Loans and receivables):		
— Trade and other receivables	77,638	71,580
— Cash and bank balances	33,682	39,115
	111,320	110,695
Financial liabilities		
At amortised costs:		
— Trade and other payables	57,830	42,920
— Amount due to a director	1,202	2,261
— Finance leases liabilities	27	50
	59,059	45,231

#### 28.2 Interest rate risk

Interest rate risk relates to the risk that the fair value or cash flows of a financial instrument will fluctuate because of changes in market interest rates. Finance leases liabilities and bank deposit with original maturity more than three months bearing fixed rates expose the Group to fair value interest rate risk and the exposure to the Group is considered immaterial.

The exposure to interest rate risk for the Group bank balances is considered immaterial.

#### 28.3 Credit risk

Credit risk refers to the risk that the counterparty to a financial instrument would fail to discharge its obligation under the terms of the financial instrument and cause a financial loss to the Group. The Group's exposure to credit risk mainly arises from granting credit to customers in the ordinary course of its operations and from its investing activities.

The Group's maximum exposure to credit risk is limited to the carrying amounts of the financial assets at each reporting date as detailed in note 28.1.

For the year ended 30 April 2019

#### 28. FINANCIAL RISK MANAGEMENT AND FAIR VALUE MEASUREMENT (CONTINUED)

#### 28.3 Credit risk (Continued)

In respect of trade and other receivables and contract assets, individual credit evaluations are performed on all customers and counterparties. These evaluations focus on the counterparty's financial position, past history of making payments and take into account information specific to the counterparty as well as pertaining to the economic environment in which the counterparty operates. Monitoring procedures have been implemented to ensure that follow-up action is taken to recover overdue debts. In addition, the Group reviews the recoverable amount of each individual trade and other receivables and contract assets at the end of each reporting period to ensure adequate impairment losses are made for irrecoverable amounts.

At 30 April 2019, the Group has concentration of credit risk as 25% (2018: 12%), and 30% (2018: 19%) of the total trade and other receivables were due from the Group's largest customer and five largest customers respectively. The aggregate amounts of trade and other receivables from these customers amounted to HK\$12,109,000 (2018: HK\$8,374,000), and HK\$14,305,000 (2018: HK\$13,474,000) of the Group's total trade and other receivables at 30 April 2019.

#### 28.4 Liquidity risk

Liquidity risk relates to the risk that the Group will not be able to meet its obligations associated with its financial liabilities that are settled by delivering cash or another financial asset. The Group is exposed to liquidity risk in respect of settlement of trade payables and its financing obligations, and also in respect of its cash flow management. The Group's objective is to maintain an appropriate level of liquid assets and committed lines of funding to meet its liquidity requirements in the short and longer term.

Management monitors the cash flow forecasts of the Group in meeting its liabilities.

Analysed below is the Group's remaining contractual maturities for its non-derivative financial liabilities at the end of the reporting date. When the creditor has a choice of when the liability is settled, the liability is included on the basis of the earliest date on when the Group can be required to pay. Where the settlement of the liability is in instalments, each instalment is allocated to the earliest period in which the Group is committed to pay.

For the year ended 30 April 2019

#### 28. FINANCIAL RISK MANAGEMENT AND FAIR VALUE MEASUREMENT (CONTINUED)

#### 28.4 Liquidity risk (Continued)

The contractual maturity analysis below is based on the undiscounted cash flows of the financial liabilities.

	On demand or within one year HK\$'000	Over 1 year but within 5 years HK\$'000	Total undiscounted cash flows HK\$'000	Carrying amount HK\$'000
At 20 April 2010				
At 30 April 2019 Trade and other payables	57,830	_	57,830	57,830
Amount due to a director	1,202	_	1,202	1,202
Finance leases liabilities	34	7	41	27
	59,066	7	59,073	59,059
At 30 April 2018				
Trade and other payables	42,920	_	42,920	42,920
Amount due to a director	2,261	_	2,261	2,261
Finance leases liabilities	34	41	75	50
	45,215	41	45,256	45,231

The Group considers expected cash flows from financial assets in assessing and managing liquidity risk, in particular, its cash resources and other liquid assets that readily generate cash. The Group's existing cash resources and other liquid assets significantly exceed the cash outflow requirements.

#### 28.5 Fair value measurement

The carrying amounts of the Group's financial assets and liabilities carried at amortised cost are not materially different from their fair values at the end of the reporting period.

## FINANCIAL SUMMARY

For the year ended 30 April 2019

A summary of the results and of the assets and liabilities of the Group for the last five financial years, as extracted from the audited financial statements in this annual report and the Prospectus of the Company, is as follows.

	2019	2018	2017	2016	2015
	HK\$'000	HK\$'000	HK\$'000	HK\$'000	HK\$'000
Revenue	158,401	137,802	148,571	180,602	157,346
Cost of sales	(153,018)	(135,980)	(139,278)	(162,549)	(136,580)
Gross profit Other income Administrative expenses	5,383	1,822	9,293	18,053	20,766
	3,189	1,012	3,074	331	1,682
	(21,456)	(13,480)	(6,538)	(8,824)	(7,779)
Operating (loss)/profit Finance costs	(12,884)	(10,646)	5,829	9,560	14,669
	(12)	(12)	(12)	(87)	(68)
(Loss)/Profit before income tax	(12,896)	(10,658)	5,817	9,473	14,601
Income tax expense	(630)	(140)	(1,250)	(2,283)	(3,170)
(Loss)/Profit for the year	(13,526)	(10,798)	4,567	7,190	11,431
Other comprehensive expense	(1,027)		-	-	-
Total comprehensive (expense)/income for the year	(14,553)	(10,798)	4,567	7,190	11,431
(Loss)/Profit attributable to equity holders of the Company	(13,526)	(10,798)	4,567	7,190	11,431
Total comprehensive (expense)/income attributable to equity holders of the Company	(14,553)	(10,798)	4,567	7,190	11,431
Assets and liabilities Total assets Total liabilities	137,561	119,542	108,716	114,432	74,924
	(74,509)	(46,644)	(25,020)	(35,303)	(31,842)
Net assets	63,052	72,898	83,696	79,129	43,082
Equity attributable to equity holders of the Company	63,052	72,898	83,696	79,129	43,082